A paradoxical bias in knowledge about Norwegian freshwater fishes: research efforts during 1980-2020

Leif Asbjørn Vøllestad¹

Vøllestad LA. 2023. A paradoxical bias in knowledge about Norwegian freshwater fishes: research efforts during 1980-2020. Fauna norvegica 42: 6–30.

Norwegian freshwater systems are in general species poor. That is particularly the case for the freshwater fishes. Only 32 species are considered native, whereas an additional 12 species are non-native. Some of the non-native species are also considered to be invasive and have negative ecosystem effects. Freshwater fishes are exposed to numerous stressors through their life cycle, many of which are of anthropogenic origin. In order to manage and conserve the diversity of fish there is a need for basic knowledge and understanding. Here I make an effort to review the published research on all Norwegian freshwater fish species during the 1980-2020 period, based on a standardized search on the Web of Science. Over 2000 relevant articles were retrieved and evaluated following the search. The research activity has been highly biased, with most research activity directed at a few species of high economic and societal value. Most work was directed at Atlantic salmon *Salmo salar* and brown trout *S. trutta*, and in general towards species) and sculpins (three species). Also, many species that has been listed on the Norwegian Red List during various time periods has not been given any particular attention. This lack of attention was also evident for most of the non-native species. The strong bias in research activity and lack of attention given to many species will clearly lead to difficulties in making appropriate management decisions. This is unfortunate, in particular in a time when climate change may lead to numerous ecosystem level changes

doi: 10.5324/fn.v42i0.4965. Received: 2022-09-02. Accepted: 2022-10-23. Published online: 2023-02-28. ISSN: 1891-5396 (electronic).

Keywords: freshwater fish, ecology, research, conservation, management

1. Centre for Ecological and Evolutionary Synthesis, Department of Biosciences, University of Oslo, PO. Box 1066 Blindern, N-0316 Oslo, Norway

Corresponding author: Leif Asbjørn Vøllestad E-mail: avollest@ibv.uio.no

INTRODUCTION

Scandinavian freshwater ecosystems are in general species poor, in particular when it comes to freshwater fish. In Norway only 32 species are registered as native (Hesthagen and Sandlund 1996), whereas an additional 12 species are classified as non-native and for some as invasive (Hesthagen and Sandlund 2007, Jonsson and Jonsson 2016, Artsdatabanken 2018, Sandvik *et al.* 2019).

Freshwater ecosystems are exposed to a large range of anthropogenic stressors, worldwide (Dudgeon *et al.* 2006, Darwall *et al.* 2018, Reid *et al.* 2019). Water is diverted to a wide range of usages, waterways are fragmented by dams and other physical structures (Belletti *et al.* 2020), and terrestrial infrastructures and usages leads to pollution of various kinds. This leads to loss of connectivity and also extensive loss of suitable habitat (Parasiewicz *et al.* 2022). In addition, global climate changes may lead to changes in water temperature, stability and quality (Markovic *et al.* 2017, Pilla *et al.* 2020, Hébert *et al.* 2021, Woolway *et al.* 2019, L'Abée-Lund *et al.* 2021). Further, introduction of non-native and invasive species may

challenge native fauna (Rahel 2002, Cucherousset and Olden 2011). Anadromous fish, such as Atlantic salmon *Salmo salar* Linnaeus 1758, are also exposed to numerous challenges associated with the coastal and marine environments (Forseth et al. 2017). In total, freshwater fish are really exposed to many challenges, putting stress on the management systems at different levels. In order to properly manage different fish species detailed biological knowledge is clearly needed.

Biological knowledge can be acquired in various ways. Here, I focus on knowledge acquired by using scientific methods and published in peer-reviewed outlets. This is only one particular type of knowledge, and much information is also available in so-called grey literature. Many such reports are not easily available or searchable using standard search engines. Thus, information contained in many such reports do not properly take part in the build-up of a common and global knowledge base. Other types of knowledge, such as what many call traditional knowledge (Gómez-Baggethun 2013), is important in many ways but requires particular types of investigations to be merged with the scientific knowledge base.

Here, I use published information in peer-review journals to ask

the question if we really have the necessary knowledge to manage our freshwater fishes in a sustainable way. As a freshwater ecologist, it has for a long time been my impression that we have limited knowledge about many, maybe most, of the freshwater fishes in Norway. I also ask the question to what degree our knowledge is biased. This type of question is asked by others also, and a recent study found a vast knowledge gap regarding endangered fishes on a global scale (Guy *et al.* 2021). I here show that the situation in Norway is just as bad.

The freshwater fishes in Norway

In this paper I define freshwater fish to only include fishes that spawn in freshwater. This means that catadromous species like the European eel *Anguilla anguilla* (Linnaeus, 1758) and the plaice *Platichthys flesus* (Linnaeus, 1758) are not included. The Norwegian mainland is species poor when it comes to native freshwater fishes. Svalbard is even more species poor, usually assumed to contain only one species – the Arctic char *Salvelinus alpinus* (Linnaeus, 1758). However, recently also the threespine stickleback *Gasterosteus aculeatus* (Linnaeus, 1758) have been observed in freshwater there (Svenning *et al.* 2015). In addition to the native species a variety of non-native species has been introduced to Norway by humans. When classifying a species as non-native I follow Artsdatabanken.no. For a brief summary of all registered species that are assumed to be reproducing in Norwegian waters today see Table 1.

The first extensive description of the distribution of the freshwater fish species dates back to early 1900s, when Hartvig Huitfeldt-Kaas published his famous book with the title "Ferskvandsfiskenes utbredelse og indvandring i Norge, med et tillæg om krebsen" (Huitfeldt-Kaas 1918). Before that Robert Collett had published a book on the fishes (Collett 1875), but his information on the distribution of the freshwater fish was rather limited. Huitfeldt-Kaas also produced hypotheses about how the various freshwater fishes had invaded the country after the last glaciation. His hypotheses have mainly stood the test of time.

A total of 32 species of freshwater fish can be classified as native to Norway. When I present the list of species, I follow the most updated systematics presented by Eschmeyer's Catalog of Fishes (Fricke *et al.* 2021). This is an extensive web-based resource that is updated monthly. The phylogeny of the rayfinned fishes has changed dramatically during the last decades (Dornburg and Near 2021), and I here use what is the most updated systematics. This differs from that used in most other on Norwegian fishes (Pethon 2019) and also by the Norwegian; see https://www.biodiversity.no/). The main difference for Norwegian freshwater fish is that species that were classically grouped into the cyprinid family (Cyprinidae) now are grouped into four families (Cyprinidae, Leuciscidae, Gobionide and Tincidae). The species are, on the other hand, the same.

Some fish species have a very limited distribution in Norway, whereas others are widely distributed. The species are also to different degrees exposed to human encroachments such as habitat changes, pollution, and harvesting. The Norwegian Red List for Species, presented by the Norwegian Biodiversity Information Center, is prepared in accordance with the criteria used by IUCN (The International Union for Conservation of Nature). The freshwater fishes have been evaluated in 2006, 2010, 2015 and 2021. Several species have been listed, but listing has varied through time (for various reasons and using various criteria) (Table 1). In 2006, a total of six species was listed. The number of listed species was reduced to two in 2010 (arctic lamprey *Lethenteron camtschaticum* (Tilesius, 1811) and fourhorn sculpin *Myoxocephalus quadricornis* (Linnaeus,

1758)) and 2015 (arctic lamprey and sea lamprey *Petromyzon marinus* (Linnaeus, 1758)). In 2021, the Atlantic salmon was added to the list together with the two lamprey species. The only species that has been listed throughout the period is the arctic lamprey, but the listing has varied from vulnerable (VU), near threatened (NT), to data deficient (DD).

In addition to the 32 species that are native to Norway, a total of 12 species are classified as non-native (Table 1) (Sandvik et al. 2019). These species have been introduced to Norway either intentionally or non-intentionally, and are expected to pose very different threats to the local biodiversity. The expected threats are evaluated by the Norwegian Biodiversity Information Centre. Only 11 of the 12 non-native species are classified as invasive (Table 1), as the chum salmon Oncorhynchus keta (Walbaum, 1792) is assumed to not be reproducing in Norway. In 2015, the non-native and potentially invasive fishes were classified based on the ecological effect the species were assumed to have (Artsdatabanken 2018). The ecological risk is classified as either no risk, low risk, relatively high risk, high risk, or very high risk (Sandvik et al. 2017). One species is classified as having no risk (chum salmon), six species as low risk, whereas five species are classified as having high ecological risk (Table 1) (Artsdatabanken 2018). Further, some species that are native to Norway have also been translocated extensively outside its native area. This has happened for many centuries, and in particular the brown trout Salmo trutta Linnaeus, 1758 have been extensively transported and stocked (Huitfeldt-Kaas 1918). The Norwegian Biodiversity Information Center has also evaluated the ecological risk of such translocations. In their 2018 report they classify in total six species that are called regionally foreign. Two of these species are classified as having low risk, one as having high risk, and three as having very high ecological risk (Table 1).

MATERIAL AND METHODS

I used the Clarivate Web of Science to search for relevant publications selecting the "All databases" option. Further, I formulated a search query of the form: ("species name") AND (Norway OR Norge) in the "all fields" search widow. The species name was first the valid formal Latin name, then I used searches with synonyms and also common names (in English). I constrained the search to only include articles published between 1980-2020. By including the (Norway OR Norge) clause in the search, papers that do not have information on either the species or the country in the title, abstract or key words will be missed. This will introduce some bias, but I assume that that the papers found will give a realistic picture of the overall publication process.

The publications that were returned for each individual search was individually investigated for relevance. This was particularly important for a few species that returned high number of hits, many of which were not relevant to my aim. For example, the search may return publications only mentioning the search topic (the species) in a comparison with another species, but not bringing anything new to the literature. I also excluded publications that were mainly focused on toxicology, physiology and aquaculture. The reason for this is that my focus was on wild populations. I also excluded publications that were not performed in Norway, or where no authors with a Norwegian address was listed in the author list. To evaluate the various publications, I regularly had to read the abstract, if the title did not give enough information. In some cases, the complete publication had to be investigated. The searches sometimes returned reference to conference proceedings; these were included if the papers Table I. Summary of all known freshwater fishes in Norway, organized by family. Number of articles retrieved by a Web of Science search for the time period 1980-2020 is given (see main text for description of search algorithms for the global and the Norwegian search). The state indicates if the species is native (N) or non-native (I). Potential listing on the various versions of the Norwegian Red List for species is also given (NT Near threatened; VU vulnerable; DD data deficient; EN endangered), together with the classification of the nationally or regionally non-native fishes and their potential ecological impact (LR low risk; WHR very high risk; no risk).

		No. a	articles		Norwegian Red List				Non-native	
Species number a	nd name	Global	Norway	State	2021	2015	2010	2006	National	Regional
Petromyzontidae										
1 Petromyzon marinus	sea lamprey	2866	0	Ν	NT	NT				
2 Lampetra fluviatilis	river lamprey	1117	1	Ν						
3 Lampetra planeri	brook lamprey	391	1	Ν						
4 Lethenteron camtschaticum	arctic lamprey	102	0	Ν	VU	NT	DD	DD		
Cyprinidae										
5 Carassius carassius	crucian carp	1650	16	Ν						LR
6 Carassius auratus	goldfish	10105	3	Ι					HR	
7 Cyprinus carpio	carp	18770	7	Ι					HR	
Leuciscidae	*									
8 Rutilus rutilus	roach	4633	43	N						HR
9 Leuciscus leuciscus	common dace	508	1	Ν						
10 Leuciscus cephalus	chub	1229	2	N						
11 Leuciscus idus	ide	500	3	Ν						
12 Phoxinus phoxinus	Eurasian minnow	1085	28	N						VHR
13 Scardinius erythrophthalmus	rudd	781	4	Ν						VHR
14 Aspius aspius	asp	261	2	N				VU		
15 Alburnus alburnus	bleak	874	7	Ν						
16 Blicca bjoerkna	silver bream	474	4	N				NT		
17 Abramis brama	bream	2544	11	Ν						
18 Leucaspius delineatus	sunbleak	234	2	Ι					LR	
Gobionidae										
19 Gobio gobio	gudgeon	690	2	Ι					LR	
Tincidae	0 0									
20 Tinca tinca	tench	1496	3	Ι					HR	
Ictaluridae										
21 Ameiurus nebulosus	brown bullhead	486	2	Ι					LR	
Esocidae										
22 Esox lucius	pike	4174	30	N						VHR
Osmeridae	r ·									
23 Osmerus eperlanus	smelt	571	22	N						
Salmonidae		011		11						
24 Salmo salar	Atlantic salmon	21717	610	N	NT					
25 Salmo trutta	brown trout	10133	528	N						
26 Oncorhynchus mykiss	rainbow trout	35910	15	I					HR	
26 Oncorhynchus gorbuscha	pink salmon	2001	8	I					HR	
27 Oncorhynchus keta	chum salmon	2890	1	I					No Risk	
28 Salvelinus alpinus	Arctic char	3761	318	N					110 Itisk	
29 Salvelinus fontinalis	brook trout/brook char	4231	8	I					LR	
30 Salvelinus namaycush	lake trout	2317	2	I					LR	

Table I. (Continued.
------------	------------

		No. a	rticles	eles		Norwegian Red List				Non-native	
Species number and name		Global	Norway	State	2021	2015	2010	2006	National	Regional	
31 Coregonus lavaretus	whitefish	1571	95	N							
32 Coregonus albula	vendace	877	49	Ν						LR	
33 Thymallus thymallus	grayling	921	37	Ν							
Lotidae											
34 Lota lota	burbot	1112	17	Ν							
Gastrosteidae											
35 Gasterosteus aculeatus	three-spined stickleback	5144	49	Ν							
36 Pungitius pungitius	nine-spined stickleback	610	5	Ν							
Cottidae											
37 Cottus gobio	bullhead	673	2	Ν				NT			
38 Cottus poecilopus	alpine bullhead	119	16	Ν							
39 Myoxocephalus quadricornis	fourhorn sculpin	90	0	Ν			DD	VU			
Percidae											
41 Perca fluviatilis	Eurasian perch	5066	55	Ν							
42 Sander lucioperca	pikeperch	1093	4	Ν				EN			
43 Gymnocephalus cernuus	ruffe	809	5	Ν							
Centrarchidae											
44 Lepomis gibbosus	pumpkinseed	1219	2	Ι					LR		

were reasonably easy to access. Various types of institutional reports (non-refereed publications) were excluded. In total, this search with the associated evaluation and exclusion process, will not pick up all relevant publications. But I assume that the publications that ended up in the final list give a representative picture of the research activity that has gone on in Norway during the selected time period. The approach I used here is very similar to that used in a recent review of management of regulated rivers with Atlantic salmon *Salmo salar* Linnaeus, 1758 (Watz *et al.* 2022).

To have a global comparison I also completed a similar search, excluding the local search clause, and excluding the detailed evaluation of the papers. This global search was mainly to investigate the relative research activity focused on the different species. This will indicate if the species bias is the same globally as I expect to find for Norwegian research.

The same article may turn up in several different searches, as a given publication may report research on several species. This publication will then be listed several times in the full list of publications. I find this unproblematic, since in this analysis I am interested in the level of research activity directed at the various species. A total of 2020 articles are included in the database after exclusion of publications that were outside the scope (as explained above). There was very large variation in the number of publications found for the various species. For some of the most studied species I further investigated the temporal variation in publication rate, and to what degree the research focus had changed over the decades.

RESULTS AND DISCUSSION

A total of 2020 articles were registered following the search. On average, 49 ± 3 SE (range 12-94) articles were published each year, and

there was a significant tendency that number of publications published each year increased with time (Figure 1).

Clearly, there was large variation in the number of articles published about the different species. The plot shown in Figure 2 indicates that there are a few species with high publication intensity, whereas several others have very few or no articles. The number of articles per species varied from zero to 610, with a high mean of 46 and a low median of five. This indicates an extreme bias.

I will treat each fish family in some detail below, but the first observation to make is that species belonging to the salmonid family is strongly overrepresented, whereas many families are highly underrepresented (Figure 3, 4). The heatmap in figure 4 clearly show

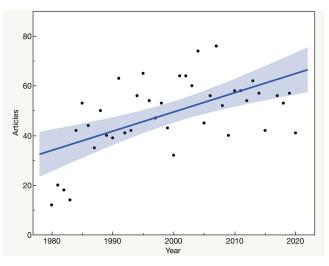


Figure 1. Annual number of articles produced on Norwegian freshwater fish during 1980-2020. Regression line with confidence band is added (slope \pm SE: 0.77 \pm 0.18 year⁻¹; $r^2 = 0.32$, P < 0.001).

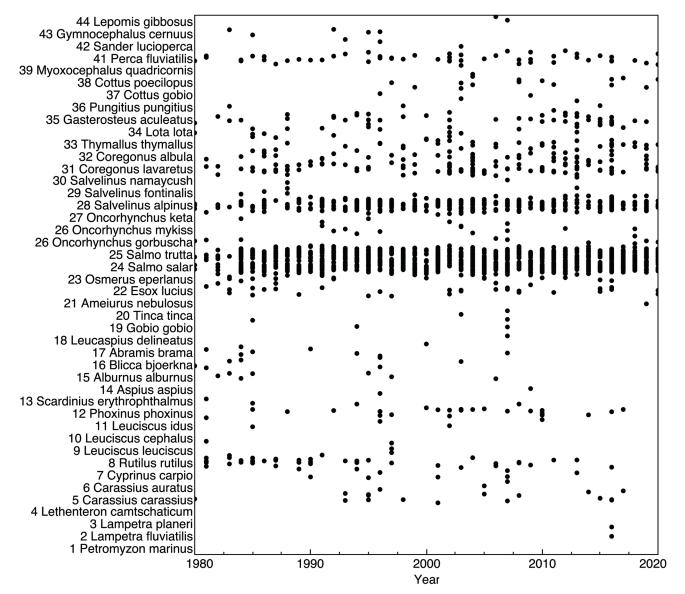


Figure 2. Plot showing the publication time of all articles produced for Norwegian freshwater fishes during 1980-2020. The species are numbered following Table 1.

the preponderance of published work on salmonids throughout the whole period, but also that the families Percidae, Leuciscidae and Gasterosteidae seems to be reasonable well covered. However, as I will show later this is probably not completely representative. The lamprey family (Petromyzontidae), with its four species, is very much underrepresented. The same is the non-native Ictaluridae, Gobionidae and Centrarchidae. On average, only 5 ± 2 articles were found for the non-native species (covering the total time period). This is an order of magnitude smaller that for the native species (61 ± 26).

There was a significant positive correlation between the publication rate for different species at the Norwegian and the global scale ($R^2 = 0.241$, P = 0.001). The relationship var not very strong, however it did indicate that the bias found at the Norwegian scale is to large degree also present globally.

I will now in some detail comment on the publication activity for the different species, mentioning them in the systematic order given in Table 1 (organized per family). While describing the publication activity I will give examples and try to evaluate the publication effort and type that has been performed during the 1980-2020 time period. The full list of retrieved publications is freely available (https://doi. org/10.5061/dryad.31zcrjdq6).

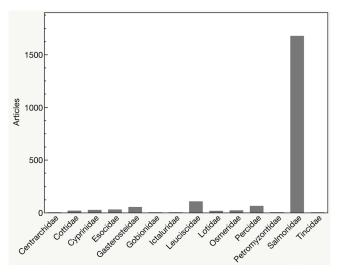


Figure 3. Bar-graph showing the total number of articles published on Norwegian freshwater fishes during 1980-2020, sorted by family.

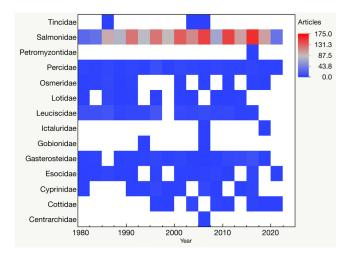


Figure 4. Heatmap showing the temporal variation in total number of articles published during 1980-2020 on Norwegian freshwater fishes, sorted by family.

Petromyzontidae

A total of four lamprey species has been registered in Norwegian freshwaters. Two of these species (sea lamprey, arctic lamprey) have regularly been listed on the Norwegian Red List for Species (see Table 1). Both are still listed in 2021, with the sea lamprey listed as near threatened (NT) and the arctic lamprey as vulnerable (VU). However, only one article has been registered in the Web of Science during the 1980-2020 time period. This paper reports on lamprey as food for pike Esox Lucius Linnaeus, 1758, and it is unclear if it relates to brook lamprey Lampetra planeri (Bloch, 1784) or river lamprey L. fluviatilis (Linnaeus, 1758) (Sandlund et al. 2016b). What else is known about these species is usually published in Norwegian-language technical reports. Information on the distribution of two of the species (sea lamprey and brook lamprey) have recently been summarized in a Norwegian popular science journal (Hesthagen et al. 2020, Hesthagen et al. 2021a). In total, however, there is a complete lack of basic biological knowledge about these four species in Norwegian lakes, rivers and streams.

Cyprinidae, Leuciscidae, Gobionidae and Tincidae

These four families were earlier considered to belong to one single family – Cyprinidae. I therefore, for simplicity, treat them together here. A total of 16 species belong to these families, whereof five species are introduced and non-native (Table 1). On average only three papers were published for each of the non-native species, compared with on average 11 articles for the native species. However, the number of articles published for only four species (roach *Rutilus rutilus articles being published for only four species (roach Rutilus rutilus (Linnaeus, 1758), Eurasian minnow Phoxinus phoxinus (Linnaeus, 1758), bream Abramis brama (Linnaeus, 1758), crucian carp Carassius (Carassius (Linnaeus, 1758)).*

Both the roach and the minnow are classified as regionally nonnative species and suggested to have a high to very high ecological risk to the local ecosystem. However, few of the articles on the roach were relevant in order to evaluate the effect of translocations, but were rather classical ecological studies (L'Abée-Lund and Vøllestad 1985, Vøllestad and L'Abée-Lund 1987, L'Abee-Lund and Vøllestad 1989). Further, most of these studies was published during the period 1980-1995. This was a time when biomanipulation of freshwater ecosystems in order to increase water quality was popular (Carpenter and Kitchell 1992, DeMelo *et al.* 1992); this was evidently the focus for some of the studies (Brabrand *et al.* 1990, Faafeng *et al.* 1990, Brabrand and Faafeng 1993). During recent years, most of the retrieved studies actually did not focus on the roach, but information on the roach was rather a by-product of the main topic of the study. The listing of roach as a species with potentially high ecological impact when translocated to new locations has seemingly not led to more studies. However, in 2021 a new study trying to forecast the distribution of roach was published (Perrin *et al.* 2021). This study also discussed several other species that are considered as regionally invasive.

The Eurasian minnow has been studied in different contexts. Most studies are set in an ecosystem context, with focus on predator-prey relationships (Borgstrøm *et al.* 1985, L'Abée-Lund *et al.* 1996) and parasite-host dynamic (Museth 2001, Pettersen *et al.* 2016, Borgstrøm *et al.* 2017). It has been a clear focus on the interaction between the minnow and the native fish fauna, in particular interactions with the brown trout (Lien 1981, Museth *et al.* 2007). During recent years there has been an intensive action by various management authorities to reduce the spread of the minnow to new locations (Museth *et al.* 2007), but it has only to limited degree led to increased and relevant research activity on the species.

The crucian carp is also classified as regionally non-native, but it is assumed to have only low ecological effects in the new environment. Most of the reported studies are focused on the particular physiology of the crucian carp (Sollid *et al.* 2005), in particular its ability to survive long periods without oxygen (Poléo 1993). This ability also makes the species very tolerant to high concentrations of labile aluminium at low pH (Poléo *et al.* 2017). Also, the fact that the crucian carp develop different body shapes in the presence or absence of gape-limited predators has attracted some attention (Poléo *et al.* 1995). However, no studies up to 2020 focused on the crucian carp as a regionally invasive species with potential negative effects. Such studies seem to appear more recently (de Meo *et al.* 2022).

A total of 11 articles were found to report data on the bream – indicating at least some interest in this species. Almost 50% of these articles are from the National History Museum at the University of Oslo, and focus on distribution, feeding and parasites (Brabrand 1984, Brabrand *et al.* 1994, Sterud and Appleby 1996). The bream is an important component of many large lakes in the south-east part of Norway. It is therefore strange that so little attention has been diverted to learn more about its ecology, and potential interactions with other species.

The rudd *Scardinius erythrophthalmus* (Linnaeus, 1758) is classified as a regionally non-native species with a potential for very high ecological effects. However, in total only four articles have been published on this species. None of these studies focused on ecosystem effects or on potential interactions with native species. However, the potential future establishment of this species was evaluated in a 2021 study (Perrin *et al.* 2021).

The five non-native species in these families are classified as having variable ecological risks (Table 1). Three species were classified as having high ecological risk following translocation, and the other two were assumed to have limited ecological risk. However, only a very limited number of papers (varying from 2-7) was published for each of the species. For the carp *Cyprinus carpio* Linnaeus, 1758 a total of seven papers were registered. Most of these papers were notes of the present and historical distribution of carp (Kålås and Johansen 1995, Kleiven 2013), but there was no paper on its ecology and interaction with other species. For the tench *Tinca tinca* (Linnaeus, 1758), one paper on age and growth was found (L'Abée-Lund 1985). For the three other species (sunbleak *Leucaspius delineates* (Heckel, 1843), gudgeon *Gobio* gobio (Linnaeus, 1758), goldfish *Carassius auratus* (Linnaeus, 1758)), no study on ecology was found. In total, for most of the species that was classified as either non-native and invasive at the national scale or at the regional scale very limited ecological information has been gathered during the period 1980-2020.

Two species were classified on the Norwegian Red List during 2006 (Table 1), but not on the later iterations of the list. Thus, I would assume that some ecological information had been gathered to facilitate this new evaluation. The silver bream *Blicca bjoerkna* (Linnaeus, 1758) was classified as NT in 2006. However, only four papers focusing on this species were found – the newest from 1996. This paper was on parasites (Appleby and Sterud 1996). The asp *Aspius aspius* (Linnaeus, 1758) was classified as VU in 2006. Only two papers were found for this species, one on a potential observation in a new location (Spikkeland and Basnes 2009), and one on parasites (Sterud and Appleby 1996). Thus, basically no relevant information has been published formally either before or after the Red list listing.

For the remaining species in these four families very little published information could be found. In total, the information available is very biased towards a few species. Even the non-native species with suggested high ecological risks (impacts) have not been studied to any extent. This is, of course, unfortunate.

Ictaluridae

The brown bullhead *Ameiurus nebulosus* (Le Sueur, 1819) is a non-native species with a limited distribution in Norway. The only published information is actually on its national distribution (Hesthagen and Sandlund 2007, Hesthagen and Brabrand 2018). The brown bullhead has a very constricted distribution, and it does not seem to have expanded much since the early 1900s (Huitfeldt-Kaas 1918). However, some expansion has happened – mainly locally. The brown bullhead has been categorized as an non-native species with a limited potential for negative ecological effects (Forsgren *et al.* 2018). In spite of it being a non-native species in Norway there is no information on its ecology in Norwegian lakes and thus also no studies that can document how and to what degree it influences other fish species or other organisms.

Esocidae

The pike is a common species both in south-eastern and northern Norway. As a top predator it usually attracts attention, but still only 30 articles were found based on the standard search. If I included articles by Norwegian researchers working on pike in other countries the numbers would have been much higher (for example see Haugen *et al.* 2006, Carlson *et al.* 2007, Edeline *et al.* 2007, Haugen *et al.* 2007).

The ecology of the pike is well known (Skov and Nilsson 2018). In Norway, studies have to some degree focused on pike diet and thus its ecosystem effect as an apex predator (Vøllestad *et al.* 1986, Sandlund *et al.* 2016b). Some papers also investigate the ecological effects of various management actions, such as the effect of size-selective harvesting (Sharma and Borgstrøm 2008a). Such selective harvesting may also have unexpected effects on the accumulation of pollutants such as methyl-mercury (Sharma *et al.* 2008). As a top predator such pollutants may be up-concentrated in large and old individuals (Frøslie *et al.* 1985, Sharma *et al.* 2009, Olk *et al.* 2016), potentially posing a risk to human health. In total, even if the number of published papers is relatively small, the level of ecological knowledge on the pike is in general good.

The pike has repeatedly been translocated outside of its native area, and is classified as a regionally non-native species with a potentially very strong ecological effect (Table 1) (Byström *et al.* 2007, Hesthagen *et al.* 2015, Dunker *et al.* 2018, Jalbert *et al.* 2021, Perrin *et al.* 2021). Our knowledge about the ecological effects of new introductions seems adequate, but still some main understanding of their population dynamics is missing for Norwegian conditions. In particular, more knowledge about the effects of pike introduction into species poor and cold environments is needed. Clearly, also a better understanding of the invasion dynamics, such as dispersal dynamics and the drivers on long-distance translocations is needed.

Osmeridae

The smelt *Osmerus eperlanus* (Linnaeus, 1758) is an important component of the food web in many lakes in south-east Norway. Several of the 22 studies that was retrieved by the search in some way evaluated the smelt in an ecosystem context, either as food for other fish (Garnås 1983, Sandlund *et al.* 2005, Eloranta *et al.* 2019) or as a predator on zooplankton (Sandlund *et al.* 1987, Hessen *et al.* 1988). As it is prey for economically important species such as brown trout there has also been some interest in how smelt accumulate pollutants (Frøslie *et al.* 1985, Skurdal *et al.* 1985).

There are also some studies on the present-day distribution of smelt, discussing either the presence of new locations following translocations (Hagenlund *et al.* 2015) or the potential rediscovery of populations in locations where it was considered extinct (Kleiven 2000). This small-sized species is usually easy to see during the spawning season, or as food items in the stomach of predatory fish. However, as the species is small-sized, it can be overlooked when density is low or if fishing effort is limited.

The smelt is a very important player in the local food web, both as food for various predatory fishes and as an efficient zooplankton feeder. Thus, the smelt can be called a keystone species (Lammens *et al.* 1990, Sandlund *et al.* 2005), in the same way as the close relative the capelin *Mallotus villosus* (Müller, 1776) is a keystone species in the arctic marine environment (Hjermann *et al.* 2010). Given this, it should be important to know the dynamics of the smelt populations to better predict transfer of energy through the lake food web. However, such studies could not be found.

Salmonidae

A total of 11 species belonging to the Salmonidae family are registered in Norway. Of these, five species are non-native. As shown in Figure 3 this family in strongly over-represented when it comes to research effort as determined by number of publications. For most of the native species, I found a relatively high number of publications with Atlantic salmon on top, followed by the brown trout and the Arctic char (Figure 5).

The non-native species are on average little studied, listing between one and 15 publications per species during the whole period (Figure 5) The chum salmon is probably not established with reproducing populations in Norway, whereas the pink salmon Oncorhynchus gorbuscha (Walbaum, 1792) has appeared in large numbers during even years lately (Mo et al. 2018, Sandlund et al. 2019). Management authorities has initiated large efforts to keep the pink salmon invasion at bay, and this might lead to more publications on this species in the years to come. For example, interesting questions arise on how energy in transferred from the marine environment to the freshwater and terrestrial environments as large numbers of carcasses of pink salmon decomposes (pink salmon are semelparous) (Dunlop et al. 2021a, Dunlop et al. 2021b). Studies in order to understand the population dynamics of this species is underway (Paulsen et al. 2022). It is more worrying that there is so little information on species such as the rainbow trout O. mykiss (Walbaum, 1792), lake trout Salvelinus

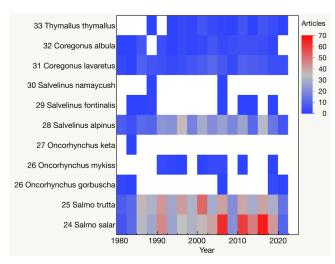


Figure 5. Heatmap showing the temporal variation in total number of articles published during 1980-2020 on different species of salmonid fish.

namaycush (Walbaum, 1792) and brook char *S. fontinalis* (Mitchell, 1815) (but see Hesthagen *et al.* 2018). These species have been present in Norwegian freshwaters for decades, but still very little is published on their biology and potential interaction with other species. The rainbow trout is classified as having a high ecological risk, whereas both the lake trout and the brook char has low risk. In total, it is worrying that the ecology of these three species basically in unknown in Norwegian freshwater systems.

Six salmonid species are categorized as native to Norway. The two species belonging to the *Salmo* genus, Atlantic salmon and brown trout, are extensively studied both in Norway and globally (Table 1). For both species I retrieved more the 500 publications for the 1980-2020 time period. Further, the Arctic char was treated in 320 publications, whitefish *Coregonus lavaretus* (Linnaeus, 1758) in 98 publications and the vendace *C. albula* (Linnaeus, 1758) in 50 publications. The grayling *Thymallus thymallus* (Linnaeus, 1758) is the least studied of these species, with only 37 publications listed. These six species, however, deserve separate chapters.

Atlantic salmon Salmo salar Linnaeus, 1758.

The Atlantic salmon is the species which has received by far the most attention by fish biologist in Norway. Also, the publication rate (number of published articles per year) has increased significantly (number or articles per year; linear regression, $R^2 = 0.396$, slope = 0.37 \pm 0.07, P < 0.001). This interest has also manifested itself globally by the publication of several books (Aas et al. 2011, Jonsson and Jonsson 2011). The large interest in Atlantic salmon is due to many factors, both economic, societal and political. Without going into detail here, there are large conflicts about how to manage and conserve the wild populations in the face of numerous challenges (Forseth et al. 2017). A major factor leading to conflicts is the interaction between the Atlantic salmon farming industry and the local wild populations (Liu et al. 2011). This has led to the build-up of large conservation plans with associated programs for collecting relevant data. Further, specific fjords and rivers are set aside where fish farming and other encroachments should not be allowed (Vøllestad et al. 2014, Vøllestad et al. 2018). All in all, this long-term interest and level of conflict has led to the production of a large number of articles on the Atlantic salmon - and as shown earlier, the numbers are increasing.

I tried to classify the articles into different topics – ending with classifying them as either mainly focussing on behaviour, ecology, evolution including genetics, management, or on the effect of

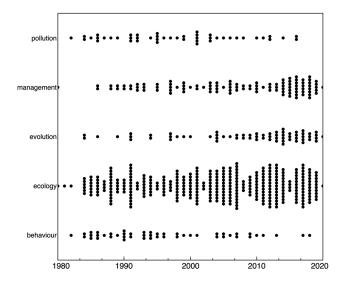


Figure 6. Temporal variation in number of articles on *Atlantic salmon* published in different categories during 1980-2020.

pollution (Figure 6). It was not easy to do this classification, as many publications are at the interface between topics. However, the exercise probably gives an indication of temporal changes in scientific focus.

Throughout the 40 years covered by this summary a large proportion of the published papers could be classified as mainly ecological. Without going into details, it was clear that early in the period focus was on the freshwater part of the life cycle – studying topics such as growth, survival and habitat use of juveniles (Jensen and Johnsen 1985, Berg and Gausen 1988, Heggberget 1988, Heggenes et al. 1991). More recently there has been more focus on the marine phase - mainly by the inclusion of modern methods like telemetry (Haraldstad et al. 2017, Halttunen et al. 2018), electronic tags of different kinds (Hedger et al. 2017, Strøm et al. 2017, Strøm et al. 2020), and different types of state-of-the-art modelling (Vøllestad et al. 2009, Otero et al. 2011, Castellani et al. 2018). It is also evident that focus has changed from local-scale studies in individual rivers to more regional and global scales. Local scale studies also tend to become more long-term and focussing on mechanisms. These changes in publication pattern to a large degree follow general trends in many ecological fields, where focus has changed from descriptive small-scale studies to studies focussing on hypothesis testing and synthesizing data over larger temporal and spatial scales.

Behaviour was a topic of interest in particular in the 1980-2000 time period. These studies were focussed on two particular types of behaviours: migration mainly in freshwater (rivers and lakes), and spawning behaviour. The study of downstream migration of smolt has always been interesting, often set in a phenological context (Hansen et al. 1984, Jonsson and Ruud-Hansen 1985, Hvidsten et al. 1995). Also the upstream migratory behaviour of adult fish have been studied (Heggberget et al. 1993, Lennox et al. 2018). More recently, studies on the swimming behaviour of post-smolts through fjords and older salmon at sea also have been published (Økland et al. 2006, Manel-La et al. 2009). These studies have been facilitated by the development and use of acoustic telemetry, pop-up satellite tags and data storage tags. Several such studies have appeared recently (Strøm et al. 2020, Rikardsen et al. 2021), and more is expected following larger research programs that have been initiated. More classical behavioural studies were uncommon.

Evolutionary questions have been studied throughout the period, but in particular during later years. In this context I include studies on population genetics. During the early period some studies focusing on genetic structure (Vuorinen and Berg 1989, Skaala et al. 1998) and its relation to aquaculture (Hindar and Balstad 1994, Garant et al. 2003) was published, however usually with limited scopes and limited sets of genetic markers. This was probably due to lack of proper and economically available methods. Recent developments in methods and collaborations have led to many studies on both the general genetic structure of the Atlantic salmon (Vähä et al. 2017, Wennevik et al. 2019), and the level of interaction with aquaculture (Glover et al. 2013, Zhang et al. 2013, Glover et al. 2018). Many studies in the last category are here classified as focused on management (see below). Numerous studies from the river Tana (Teno) were not retrieved in the search because it did not fit the search criteria, or because they were published after 2020. Also, the publication of the annotated full genome of the Atlantic salmon was not picked up by the search (Lien et al. 2016). However, these publications are important in an international context, as they either produce high-quality results or may help develop major tools for a diverse set of later studies (Ayllon et al. 2015, Barson et al. 2015, Czorlich et al. 2018). These last studies are trying to understand major evolutionary questions, rather than more local scale questions of applied importance. Overall, also in the published studies that were retrieved by the search such a change from local to global scale questions is evident. Also, studies of more functional character have appeared, such as on the genetic resistance to sea lice (often called salmon lice) Lepeophtheirus salmonis (Krøyer, 1837) infections (Kolstad et al. 2005), the genetic consequences of inbreeding (Roberge et al. 2008), and regulation of growth (Besnier et al. 2020).

Research focusing on issues related to management has increased in number with time - this is to a large degree related to the increased conflict between wild salmon interests (conservation and recreational fisheries) and the Atlantic salmon farming industry (Forseth et al. 2013, Forseth et al. 2017). In the earlier part of the time period, management-related research was usually on the effect of hydropower development (Brooks et al. 1989, Raddum and Fjellheim 1995, Saltveit et al. 2001), managing of the commercial and recreational fishery (Jensen et al. 1999, L'Abée-Lund and Aspås 1999, Thorstad et al. 2007), or the handling of local and regional infestations of the ectoparasite Gyrodactylus salaris Malmberg, 1957 (Johnsen and Jensen 1991, Pettersen et al. 2013, Sandodden et al. 2018). These types of studies have continued to be important throughout the period investigated. However, in the recent decades focus has also been centred on the interaction between wild populations and the salmon farming industry. The two main topics are the effect of escapement of farmed fish into rivers (Skilbrei et al. 2015, Diserud et al. 2019), and the effect of sea lice on wild fish (Torrissen et al. 2013, Kristoffersen et al. 2018). Even if management-oriented studies are published at a reasonably high pace, most of the ongoing research is still published in the grey literature and not picked up in my search.

The final topic that I grouped the papers into was pollution – or rather the effect of pollution. The popularity of such studies seems to have decreased with time, or the pollution problems are becoming less important. In the 1980s acidification was a problem in freshwaters, also in Atlantic salmon rivers (Skogheim *et al.* 1984, Rosseland *et al.* 2001, Hesthagen and Larsen 2003, Hesthagen *et al.* 2011b). The problem has to a large degree been mitigated, either due to reduction in emissions of acidifying compounds or due to local mitigating actions (liming) (Sandøy and Langåker 2001). There was also a small burst in publications on the distribution and effect of radiocaesium following the Chernobyl accident (Forseth *et al.* 1998), but the focus was rarely on Atlantic salmon.

Overall, the publication rate on the Atlantic salmon has been high and is still increasing. Still, the wild populations overall are not doing well. This led to listing of the Atlantic salmon as being near threatened (NT) on the 2021-version of the Norwegian red list (Hesthagen *et al.* 2021d). On previous versions of the red list the Atlantic salmon was not listed. So, despite extensive efforts by numerous management authorities and organizations, and extensive research activity, the situation is not becoming better. And this is the situation for the species where most basic ecological information is available for any Norwegian freshwater fish, and where most research activity and funding has been directed.

Brown trout Salmo trutta Linnaeus, 1758

The brown trout (hereafter trout) is the most widely distributed freshwater fish in Norway (Huitfeldt-Kaas 1918). It is very popular for sports fishing, and was historically extensively used for household fishing. Numerous books have been written about it, both nationally (Qvenild 1994, Nilssen 2017) and internationally (Elliott 1994, Jonsson and Jonsson 2011, Lobón-Cerviá and Sanz 2018). This large interest has also led to extensive research efforts in Norway during the 40-year time period checked here (Table 1).

A total of 528 publications was retrieved by the search, leading to more than 12 publications per year during the 40-year period. There was a weak increase in the number of publications per year during the period (linear regression, $R^2 = 0.152$; slope 0.16 ± 0.06 , P = 0.012). Over 50% of the retrieved publications could be classified as focusing on ecology, and ecological studies have been published with more or less the same frequency throughout the time period (Figure 7). Studies on behaviour have, on the other hand, been relatively few, and most of these studies were on migration and movement.

Evolutionary studies were rare in comparison to the ecologically focused studies. Almost all of the studies that could be classified as evolutionary were focused on population genetics of some kind. Over time these studies use different methods, most were analysing variation in allozymes and microsatellites (Skaala and Jørstad 1987, Skaala and Solberg 1997, Sønstebø *et al.* 2007, Serbezov *et al.* 2012b, Vøllestad *et al.* 2012). Most studies were at relatively small geographic scales (within river systems) and focus on classical fixation index estimations (F_{ST}), and thus gene flow and level of differentiation on putatively neutral makers. These studies can to some degree be put into a conservation genetics context. Some studies also estimated

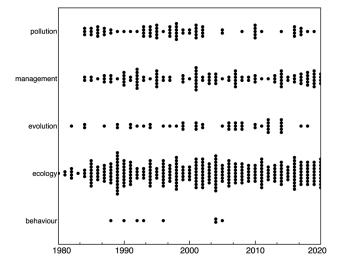


Figure 7. Temporal variation in number of articles on brown trout published in different categories during 1980-2020.

directly relevant parameters such as the effective population size (Serbezov *et al.* 2012a, b) or more directly assess the effects of for example habitat fragmentation (Junge *et al.* 2014) or introgression from stocked fish (Sønstebø *et al.* 2008). The limited scale of many of these studies, as also was common in northern Europe in general (Vøllestad 2018), contrasts the current trend for the study of Atlantic salmon, and limits the understanding of the genetic structure of the trout at the national scale. This is unfortunate, as it makes it difficult to take part in the ongoing and heated discussion on the phylogenetics of the trout (Bernatchez 2001, Kottelat and Freyhof 2007, Sanz 2018, Guinand *et al.* 2021). It is also unfortunate that more modern genetic methods have not been used to any degree.

A limited number of studies have also taken a more quantitative or life history approach. Such studies are clearly useful for understanding how trout may respond to various selective forces (Haugen *et al.* 2008, Robertsen *et al.* 2011). It may also help in understanding to what degree genetic architecture and phenotypic plasticity determine life history decisions (resident vs migratory) (Jonsson 1982, Jonsson *et al.* 1994). The trout is often highly migratory, and it is important as an anadromous species along the coast. However, very few studies address questions related to variation in level of anadromy. Even the few studies that were classified as behavioural did rarely include the marine phase of life (but see later in relation to management).

Trout are found in all kinds of freshwaters throughout Norway. And over time it has been exposed to numerous pollutants, with variable effects on individuals and populations. In the early part of the investigated period the effect of acid rain and subsequent acidification of surface waters were studies by many. The studies focused on individual level effects (Rosseland and Skogheim 1984, Rosseland et al. 1986, Muniz et al. 1987), population level effects (Hesthagen 1986, Muniz 1991, Bulger et al. 1993, Barlaup and Åtland 1996), and mitigation measures (Rosseland and Hindar 1988, Traaen et al. 1997, Hindar and Wright 2005). Studies of acidification has become rare during the last years. There are two additional topic that have been investigated by Norwegian researchers - the effect of the Chernobyl accident, and heavy metal pollution. The trout is the freshwater fish that was most studied in order to understand the dynamics of radioactive caesium in the environment (Ugedal et al. 1997, Forseth et al. 1998, Jonsson et al. 1999, Braaten et al. 2019). Such studies were limited in time. However, studies on the importance of mercury in fish and in the environment as such is still ongoing (Skurdal et al. 1985, Amundsen et al. 1997, Olsvik et al. 2001, Thomas et al. 2016). In total 75 of the articles that were retrieved from the search could be classified as focusing on pollution issues.

As a widely distributed and sought-after species, there was a large number of studies with a management perspective. More than 110 such studies were retrieved by the query. In particular, numerous studies have investigated the various effects of hydropower development. Such development, with the building of dams and changing of water flow will impact on connectivity, habitat quality and habitat availability. This is an ongoing issue for study, and will probably be so given the recent incentives to develop more so-called green energy (Aass *et al.* 1989, Heggenes and Saltveit 1996, Halleraker *et al.* 2003, van Leeuwen *et al.* 2016). Recently there has been some more interest in evaluation of the efficiency of fishways and how to facilitate safe two-way migration past dams and weirs (Fjeldstad *et al.* 2012, Fjeldstad *et al.* 2018, Holter *et al.* 2020).

Throughout the period there has been strong interest in stocking of trout, and numerous studies have focused on the stocking method (Fjellheim *et al.* 1995, Hesthagen *et al.* 1995, Finstad and Jonsson 2001, Solås *et al.* 2019). Stocking and translocation have been common

for a long time (Huitfeldt-Kaas 1918, Nilssen 2017), but rarely has management goals been formulated and even more rarely have it been tested if the goals have been met (Vøllestad and Hesthagen 2001). Stocking has been used for different reasons, but most often to increase the potential yield in recreational inland fisheries. Such stocking is being discontinued, and studies on the potential population level effects of stopping stocking should be done (Nater *et al.* 2022). One effect of stocking that should be evaluated further is the effect of introgression of stocked, non-native trout into wild populations (Wollebæk *et al.* 2010). The genetic effect on native gene pools by the use of non-native stocked fish has been intensively discussed internationally (Ryman 1981, Ryman and Utter 1987, Ryman and Laikre 1991, Araki *et al.* 2007).

A recent problem for trout is the interaction with the aquaculture industry. The main problem is the interaction between anadromous trout and the sea lice (Vollset *et al.* 2017, Vollset *et al.* 2018, Serra-Llinares *et al.* 2020). Overall, this interaction between sea trout and the Atlantic salmon farming industry has also led to some more studies on the marine phase of the life cycle of the trout. However, were little if any information is published on the harvesting of sea trout at sea. Almost all studies on management-related issues are from fresh water.

Overall, the brown trout has been extensively studied – with a variety of topics being handled. The biology of trout is thus in general well understood. However, the marine (coastal) part of the life cycle is less well understood (Thorstad *et al.* 2016, L'Abee-Lund and Vøllestad 2018). Fortunately, this seems to be changing (Davidsen *et al.* 2014, Jensen *et al.* 2014, Flaten *et al.* 2016, Eldøy *et al.* 2021).

Arctic char Salvelinus alpinus (Linnaeus, 1758)

A total of 318 articles presenting relevant data on Arctic char (char hereafter) were retrieved. The char is distributed throughout most of the country, with anadromous populations in the northern parts. It is also the only freshwater species that has populations on Svalbard and Bjørnøya (Bear Island) (Gulseth and Nilssen 2001, Bytingsvik *et al.* 2015). Other species have been recorded from freshwater at Svalbard (Svenning *et al.* 2015), but it seems that only the char has well-established populations.

The char exhibits extreme variability in life history, behaviour and demography (Klemetsen 2010). This variability has by some been called the "char problem" (Nordeng 1983). Numerous articles describe phenotypic and life history variation in the char, many focusing on the existence of alternative morphs or ecotypes within watercourses. The number of morphs within a system may vary from one (called "normal" char) to the newly discovered four-morph system in Tinnsjøen (Østbye et al. 2020). The system in Tinnsjøen is kind of similar to the well-studied char-system in the Icelandic lake Thingvallavatn (Sandlund et al. 1992). In some river systems in the north, the char can be classified into three different morphs (one anadromous, and two resident morphs) (Nordeng 1983). Some sympatric morphs may be part of the same population, whereas other morphs are more or less reproductively isolated (Hindar and Jonsson 1993, Præbel et al. 2016). This leads to a classic discussion about the importance of genetic differentiation and phenotypic plasticity (Nyman 1972, Hindar et al. 1986, Whiteley et al. 2019). For example, some researchers have classified selected populations from Norwegian lakes as separate species (Kottelat and Freyhof 2007). Understanding the structuring of char seems particularly difficult. But it is also a common topic of discussion regarding other species that have invaded lakes and rivers post-glacially (Bernatchez 2004). It is at times difficult to detect the existence of sympatric populations,

and potentially also species, as it may require more sensitive genetic methods than has been in use until recently (Jorde *et al.* 2018). Clearly, the systematics of the Arctic char is not fully resolved.

On average, eight articles focusing on the char were published per year during the 40-year period. It was a tendency that number of published papers increased through the period ($R^2 = 0.115$, slope estimate $0.13 \pm 0.05 \text{ y}^{-1}$, P = 0.014), but the among-year variation was large. Most of the retrieved articles could be classified as ecological (76.8 %), whereas behaviour was investigated to a very limited degree (1.9 %). The ecological studies had a wide range of contexts, but many were focusing on the position of the char in the ecosystem. Many have studied the diet of the char, usually in lakes (Dervo *et al.* 1991, Dahl-Hansen *et al.* 1994, Gregersen *et al.* 2006, Amundsen *et al.* 2008). In that context, numerous studies have also investigated the transmission of various parasites (Knudsen and Klemetsen 1994, Knudsen 1995, Amundsen *et al.* 2003b, Siwertsson *et al.* 2016). A particular observation is that most of these studies are from North-Norway.

The char is considered to be a very efficient zooplankton predator, and several studies consider the interaction between char and other fish species. In particular, the relationship between char and trout (Saksgård and Hesthagen 2004, Persson *et al.* 2007, Hesthagen *et al.* 2011a, Guenard *et al.* 2012, Persson *et al.* 2013) has had particular interest. The char have high growth efficiency relative to the trout, but still seem to be out-competed by the trout - in particular in relatively warm and productive lakes (Finstad *et al.* 2011). Modelling exercises from Sweden indicates that increasing temperatures and interaction with trout may lead to an extensive population loss (Hein *et al.* 2012). Similar predictions have been made from other locations in Europe (Kelly *et al.* 2020). No such studies are available from Norway yet. The char may also be at peril due to the increasing distribution of the pike (Hein *et al.* 2012).

Overall, the feeding biology of the char is well understood as also seems the case with variation in life history (Nordeng 1983, Vøllestad and L'Abée-Lund 1994). Also the anadromous part of the life cycle of char has been investigated – focus has been both on why some individuals or populations are migratory (Finstad and Hein 2012), and the migration process itself (Berg and Berg 1989, Finstad and Heggberget 1995). Even if the ecology of the char is relatively well understood, the drivers of the extensive phenotypic variation are still in need of understanding. In order to acquire such understanding evolutionary questions has to be asked.

In total only 29 papers with an evolutionary focus were found by the search. Some small-scale population genetic studies were found (Hindar *et al.* 1986, Westgaard *et al.* 2004, Wollebæk *et al.* 2011, Præbel *et al.* 2016, Østbye *et al.* 2020). However, the number of studies were very small relative to the large phenotypic variability that can be found. More classic evolutionary studies focussed on various aspects of sexual selection (Skarstein and Folstad 1996, Skarstein *et al.* 2005, Egeland *et al.* 2015), and also some more functional genetics studies were found (Eliassen *et al.* 1998, Lysfjord and Staurnes 1998).

A relatively limited number of papers (n = 15) handled the effects of pollution. As expected, some papers focused on the effect of acidification of surface waters (Andersen *et al.* 1984, Hesthagen and Sandlund 1995), while some also followed the effects of the Chernobyl accident (Forseth *et al.* 1998, Jonsson *et al.* 1999). Otherwise, few if any studies focused on other kinds of pollutants and their effect on individuals or populations. Thus, even if the number of papers published on the char is relatively large (n = 318), the number of studies with a direct management application is limited. There are some studies focussing on the effect of harvesting (or different ways of harvesting) (Langeland 1986, Finstad *et al.* 2000, Smalås *et al.* 2020), and there are some studies focusing of the potential for the char to be a temporary host for parasites such as *Gyrodactylus salaris* (Bakke *et al.* 1996, Robertsen *et al.* 2007, Winger *et al.* 2008b). Recently, there has also been some studies on the effect of sea lice infections of sea-run char (Bjørn *et al.* 2001, Bjørn and Finstad 2002). However, the number of such studies are small relatively to those published on Atlantic salmon and sea trout. Overall, even if the ecology of char is well-understood, there clearly is a wide range of topics that needs better understanding. The important drivers of phenotypic variability are not understood, as well as the importance of genetic differentiation and level of response to natural selection (potentially leading to local adaptation).

Whitefish Coregonus lavaretus (Linnaeus, 1758)

The whitefish is one of the most phenotypically variable freshwater fishes, in Norway and globally. This has led to large controversy regarding number and naming of species (Kottelat and Freyhof 2007). For example, in Sweden different authors have suggested the presence of many different species (see summary by Svärdson 1998). Gunnar Svärdson published during several decades numerous papers in a series he called "the coregonid problem". And clearly the taxonomy and systematics is still a mess. Today, the SLU Swedish Species Information Center recognizes one species of whitefish, *Coregonus maraena* (Bloch, 1779), with four taxa that are classified as morphotypes. In Norway, the Norwegian Biodiversity Information Centre recognized only one species, *C. lavaretus*. Also, in Finland the whitefish is classified as *C. lavaretus* by the Finnish Biodiversity Info Facility. Clearly, this is a situation that should be sorted out – as the whitefish clearly has a continuous distribution in Scandinavia.

One reason for the taxonomic confusion is the large phenotypic variability and also flexibility in use of spawning and feeding habitat. In Norway this has led to the presence of numerous reproductively isolated sympatric populations in many lakes. Many studies have focused on trying to describe this variability, using both classic ecological and population genetic methods (Østbye et al. 2005, Østbye et al. 2006, Siwertsson et al. 2013, Bitz-Thorsen et al. 2020). Most of these studies are from North-Norway or from the lake Femunden in mid-Norway. Clearly, there is still a need for more studies, from different geographic regions, in order to understand the origin and drivers of the genetic and phenotypic variation in sympatric whitefish populations. More extensive genomic tools are probably needed, such as full-genome sequencing using next-generation sequencing tools. An example of this is the detailed studies of a whitefish radiation in alpine European lakes (Vonlanthen et al. 2012, Frei et al. 2022). However, also here it can be discussed if the taxa studied are species, or populations of the same species.

One interesting topic that has been studied recently is on how various whitefish morphs/phenotypes are differentially impacted by the invasion of other species. In particular the effect of the invasion of vendace *C. albula* to Pasvik has led to the dramatic reduction in the abundance of the small-sized plankton-feeding morph (Bøhn *et al.* 2004, Bøhn *et al.* 2008). Clearly, the existence of different morphs of whitefish in a lake is contingent on ecological opportunity driven by habitat availability and presence of competitors and predators. Whitefish may have a very diverse ecological niche, and may therefore also impact on other freshwater species. This potential interactions with other species have also been investigated to some degree, in particular the interaction with Arctic char has received some interest (Amundsen *et al.* 2010, Eloranta *et al.* 2011, Sandlund *et al.* 2016a).

The whitefish has been repeatedly translocated in Norway, and it is unclear what is a naturally recruited population or what is due to human translocation (Sandlund *et al.* 2013b, c). It would be interesting to use modern genetic methods to try to investigate this. This should be possible as more and more high quality genomes are published, also for various *Coregonus* species (Merot *et al.* 2022).

On average, more than two papers focusing on whitefish biology has been published per year, and the publication rate has been stable throughout the time period investigated (slope estimate 0.03 ± 0.02 year⁻¹). Overall, the biology should be well understood, but given the phenotypic and genetic diversity present a full understanding is eluding us. In a biodiversity context, a complete understanding as well as a Scandinavian agreement on the taxonomic status of the different populations/morphs is needed.

Vendace Coregonus albula (Linnaeus, 1758)

Vendace was investigated in a total of 49 papers over the 40-year time period investigate. On average a little over one paper has been published per year, and there was no temporal trend in the publication rate (slope estimate 0.02 ± 0.02 year⁻¹). The vendace has a limited distribution in Norway, with its main distribution along the border to Sweden in the south-eastern part of the country. Previous stocking efforts have, however, also led to the species being distributed outside its natural distribution area (Sandlund *et al.* 2013b).

The introduction of the vendace to the Pasvik river system in North-Norway has raised particular interest (Amundsen *et al.* 1999). The focus has been on how the introduction of this efficient zooplankton predator has led to changes in the ecosystem, and in particular how it has impacted the dynamics of the polymorphic whitefish (Bøhn and Amundsen 2001, Bøhn *et al.* 2008). Almost half of the publications on vendace were on various topics related to the invasion into the Pasvik system. All of these papers are from the 1990s onwards. This means that almost all articles on the vendace during the last 20 years are from the Pasvik system, and mainly focussing on the ecosystem effects of the invasion of vendace into this river system. Based on these observations the vendace is classified as a regionally invasive species with low risk (Artsdatabanken 2018).

Clearly, a lot has been learnt on the trophic ecology of the vendace, and how this species interacts with different parts of the food web in arctic systems. But the strong geographic bias also indicates that little effort has been invested into understanding the ecological function of vendace in more southern and biologically complex systems. Even in the lake Mjøsa, where there earlier was a famous fishery for vendace (or lågåsild as it is locally known) (Huitfeldt-Kaas 1917, Aass 1972), very little recent work has been published (Næsje *et al.* 1986, Næsje *et al.* 1991, Gregersen *et al.* 2011). This is unfortunate, as this and other comparable lakes have experienced large environmental changes during the last decades (Moe *et al.* 2022).

Grayling Thymallus thymallus (Linnaeus, 1758)

The grayling is distributed in the south-eastern and the far northern part of Norway, and is usually considered to be a purely riverliving species (Huitfeldt-Kaas 1918). However, it is also found in numerous lakes, including the largest Norwegian lake – Mjøsa (Huitfeldt-Kaas 1917). Phylogeographic studies have shown that two different evolutionary lineages have immigrated into Norway following deglaciation (Koskinen *et al.* 2000), however this has not been followed up by more detailed studies.

A total of 37 articles were retrieved by the literature search, most of which (almost all) were based on studies from the Glomma riversystem in the south-eastern part of Norway. Glomma is the largest river in Norway, splitting into two main upstream branches; Glomma and Gudbrandsdalslågen. In the upper part of Gudbrandsdalslågen the introduced grayling has been intensively studied during over 30 years. Most of these studies are initiated from the University of Oslo (Vøllestad and Primmer 2019). These studies originally focussed on classical ecological topics (Haugen and Rygg 1996b, Haugen 2000a), but later focussed on evolutionary processes including population genetics (Barson et al. 2006, Junge et al. 2011) and adaptation to differential temperatures (Haugen 2000a, b, Kavanagh et al. 2010, Mäkinen et al. 2016). Lately it has led to genomic studies of different types (Papakostas et al. 2010, Papakostas et al. 2014, Mäkinen et al. 2018). For example, the annotated genome of grayling was published recently (Varadharajan et al. 2018, Sävilammi et al. 2019), facilitating even more detailed evolutionary studies. Most of these studies are based on grayling in the upper reaches and high-altitude systems. Further downstream in the two rivers and the lake Mjøsa detailed studies with applied focus on the population structure, dispersal, and the effect of lack of connectivity has been performed (Linløkken 1993, Kristiansen and Døving 1996, Heggenes et al. 2006, van Leeuwen et al. 2016, van Leeuwen et al. 2018, Holter et al. 2020). All these studies have increased our understanding of grayling life history. However, there is still only limited knowledge about feeding (Haugen and Rygg 1996a, Amundsen et al. 2010) and parasitism (Mo et al. 1998, Ieshko et al. 2001), etc. The grayling is host to the monogenean parasite Gyrodactylus thymalli Zitnan, 1960, and this parasite is of great interest as it is very similar to the pathogenic G. salaris (Fromm et al. 2014, Mieszkowska et al. 2018). Some work has been done on the biology of G. thymalli (Pettersen et al. 2015, Pettersen et al. 2021), but clearly more work should be done.

The biology of the grayling is relatively well known, but the information is geographically biased towards one particular river system. And there are no studies focusing on population dynamics or on how grayling populations might vary over time.

Lotidae

The family Lotidae have earlier been classified as a sub-family under the Gadidae. The family contains only five species in total and one species, the burbot *Lota lota* (Linnaeus, 1758), is found in freshwater in Norway. The burbot is mainly distributed in southeast and north in Norway, but with a few populations in mid-Norway (Huitfeldt-Kaas 1918, Hesthagen *et al.* 2021c).

Only 17 articles were retrieved by the search, indicating that very little research has focussed on the burbot. In many of the articles the burbot was not the primary species of interest, rather if was a minor part of investigations of the food web (Amundsen *et al.* 2003a, Sandlund *et al.* 2013a). Very few studies focussed on the biology of the burbot (Sandlund *et al.* 1985, Vøllestad 1992). On the other side, some articles have studied the effects of pollution (Frøslie *et al.* 1985, Mariussen *et al.* 2008, Berg *et al.* 2013). However, these studies are mainly from lake Mjøsa.

In total, the knowledge about the biology of burbot in Norway is very limited. There are no studies available on the reproduction, migration, spawning behaviour or population dynamics of the species. This is unfortunate, as the burbot may be an important part of the benthic ecosystem in many lakes and large rivers. It is also an important predator.

Gasterosteidae

Two species of stickelbacks are native in Norwegian freshwater. Both species can also be found in both brackish and marine waters. In particular the three-spined stickleback *Gasterosteus aculeatus* Linnaeus, 1758 in common throughout coastal waters as well as marine waters along the Norwegian coast (Huitfeldt-Kaas 1918, Klepaker 1996). The nine-spined stickleback *Pungitius pungitius* (Linnaeus, 1758) has a more limited distribution. Sticklebacks are intensively studies globally, in particular the three-spined stickleback is used as a model species in a wide range of research fields (Östlund-Nilsson *et al.* 2007, Wootton 2009). The nine-spined stickleback has gotten less interest. This is also clear in Norway, where only five articles were retrieved by the search. Only one of the studies focussed on the nine-spined stickleback in some detail (Klepaker *et al.* 2013). Two studies focussed on parasites, but mainly in the three-spined stickleback (Rødland 1983, Soleng and Bakke 1998). Overall, we know almost nothing about the biology of the nine-spined stickleback in Norwegian ecosystems. This is in stark contrast to the three-spined stickleback, where we retrieved 49 articles by the search.

Many of the studies on three-spined stickleback focussed on the phenotypic variation observed in lateral bony plates – a trait that is extensively studied in this species. These studies concerned the large-scale (Klepaker 1995, 1996, Voje *et al.* 2013) and small-scale distribution (Le Rouzic *et al.* 2011, Østbye *et al.* 2016, Østbye *et al.* 2018) of the plate morphs among and within ecosystems, and how it differs depending on various selective processes (Myhre and Klepaker 2009, Bjærke *et al.* 2010, Mazzarella *et al.* 2015). These studies also included the use of modern genetic/genomic methods (Taugbøl *et al.* 2014, Mazzarella *et al.* 2016). Also, the other main anti-predator defence system – the dorsal and pelvic spines – have been studied (Klepaker *et al.* 2012, Klepaker *et al.* 2013). These studies in general are set in an evolutionary context.

The three-spined stickleback is an important prey fish for many freshwater fishes, and several studies have investigated such predatorprey relationships (Jakobsen *et al.* 1988, L'Abée-Lund *et al.* 1992, Amundsen 1994). In an ecosystem context, distribution, transmission and importance of various parasites has also been studied in some detail (Amundsen *et al.* 2013, Braicovich *et al.* 2016, Kuhn *et al.* 2016). This has also been studied in the context of sexual selection and spawning behaviour (Folstad *et al.* 1994). In addition to this parasite focus, several studies have used three-spined stickleback to study toxic effects of various compounds (Wibe *et al.* 2002, Knag and Taugbøl 2013).

Even if the tree-spined stickleback has been studied in some detail, little is known about its population dynamics and ecosystem effects. This is unfortunate, in particular based on reports from the brackish Baltic Sea where changes in the stickleback density have had strong effects on numerous other species (Bergström *et al.* 2015, Byström *et al.* 2015, Eklöf *et al.* 2020). This lack of basic biological information is shared by many other small-sized fish species – both in freshwater and in the sea.

Cottidae

In total three species of sculpins are found in Norwegian freshwaters (Table 1). Only the alpine bullhead *Cottus poecilopus Haeckel, 1835* is distributed over a larger geographic area. The other species, bullhead *C. gobio* Linnaeus, 1758 and fourhorn sculpin have very limited natural distribution.

I found no publication on the fourhorn sculpin during the time period investigated. This species is only observed in two large lakes, Mjøsa and Store Le, but there is almost no information about population size or biology. The species has also been listed on the Norwegian Red List both in 2010 (VU) and 2015 (DD). However, it was removed from the list in 2021 (Hesthagen *et al.* 2021b). Even if no articles were recovered by the formal search, there are a few Norwegian reports available.

The bullhead is also a species with very limited distribution

in Norway. However, it has relatively recently been found in new locations and may be spreading (Frilund *et al.* 2009). The limited natural distribution led to a listing as Near Threatened on the 2006 Red List; it was subsequently removed from the list. There is, however, almost no knowledge about this species in Norway.

The biology of the alpine bullhead, on the other hand, has been studied to some degree. In particular it has been studied how it might interact with sympatric species such as trout (Holmen *et al.* 2003, Hesthagen *et al.* 2004, Hesthagen *et al.* 2011a) and Atlantic salmon (Gabler and Amundsen 1999, Gabler and Amundsen 2010, Sanchez-Hernandez *et al.* 2016). The studies of the interaction with Atlantic salmon were initiated because the alpine bullhead had invaded a salmon river (River Tana/Teno with tributaries), producing a need to know more about how bullhead and other species may engage in competitive interactions. Following this, there has also been some studies on how the alpine bullhead may be a vector for important parasites such as *Gyrodactylus salaris* (Winger *et al.* 2008a, Bakke *et al.* 2019).

In general, there is very little knowledge about population biology (dynamics, structure) and ecology of the three sculpin species under Norwegian conditions. This lack of knowledge is shared with a number of other small-sized species with little economic interest.

Percidae

Three species of percids are found in Norway, but only the Eurasian perch *Perca fluviatilis* Linnaeus, 1758 is common over large areas. The perch is common both in North-Norway and in the south-eastern part of the country and is considered as one of the most common freshwater fishes in the country (Huitfeldt-Kaas 1918). Being common, and also of interest for recreational fishers, there has been considerable interest in this species by researchers. In total 55 articles were retrieved by the search, indicating that more the one article has been published per year in the period investigated.

The perch is a cold-water adapted fish that spawn early in spring. Being cold-adapted the perch was one of the first non-anadromous freshwater species that invaded Norway after the last glaciation. It is also one of the few Norwegian freshwater fish species where the immigration routes and phylogeography has been investigated in some detail (Refseth *et al.* 1998, Nesbø *et al.* 1999). These studies indicated that perch in southeast Norway probably belong to two different evolutionary lineages that penetrated into Norway via either a southern route (along the coast in the cold meltwater) or from the east through the Baltic Sea and through the large Swedish watercourses. If was postulated that these immigration routes probably have been used by other freshwater fishes also. Unfortunately, this has not been followed up using more up-to-date genetic methods.

Many studies on the perch have otherwise focussed on general population ecology (Heibo and Vøllestad 2002, Heibo *et al.* 2005, Linløkken and Haugen 2006), including studies of food webs (Amundsen *et al.* 2003a, Sharma and Borgstrøm 2008b, Linløkken and Hesthagen 2011). In relation to these food-web related studies there has been numerous studies on the accumulation of various pollutants (mercury, DDT, PCB, etc) (Frøslie *et al.* 1985, Brevik *et al.* 1996, Amundsen *et al.* 1997, Okelsrud *et al.* 2016).

The perch is distribution in areas that was heavily impacted by acidification. Thus, several studies focussed on the effects and potential recovery following the reduction in acidification (Hesthagen *et al.* 1993, Øxnevad *et al.* 1995, Saksgård and Hesthagen 1995, Østbye *et al.* 1997, Poléo *et al.* 1997). Clearly, the various studies that has been performed on perch has produced a general understanding of the ecology of this species. The perch also seems very resilient towards various ecological stressors. However, as evidenced by what is happening in the Baltic Sea where perch and pike has been reduced drastically during recent years (Bergström *et al.* 2015, Eklöf *et al.* 2020), we need to keep an eye also on this species.

The two other percid species (ruffe *Gymnocephalus cernuus* (Linnaeus, 1758) and pikeperch *Sander lucioperca* (Linnaeus, 1758)) have a very limited distribution in the south-eastern part of Norway, and only a very few studies were found focussing on these species (Table 1). Actually, the retrieved studies only rarely focussed on the ecology of these two species (Brabrand 1983, Vøllestad 1985, Kålås 1995, Hesthagen *et al.* 2012), and they were mostly published in Norwegian. This lack of focussed studies on these species are unfortunate, as they tend to be important parts of the food-web in lakes where they occur (Brabrand and Faafeng 1993).

Centrarchidae

Fish belonging to the family Centrarchidae is native to North America, and thus the species found in Norway (pumpkinseed *Lepomis gibbosus* (Linnaeus, 1758)) is a recent introduction (Sterud and Jørgensen 2006). The species has a very limited distribution, and is expected to have a limited ecological impact (Hesthagen and Sandlund 2007). However, there is basically no available knowledge about its ecology and potential interaction with other parts of the local food webs.

CONCLUDING REMARKS

In this paper I have tried to critically evaluate the research that has been performed on Norwegian freshwater fishes during 1980-2020. By using a rather simple search query in the Web of Science I retrieved over 2000 published articles, indicating a relatively high publication rate in general. These articles are not all the articles that have been produced in the time period, but my assumption is that they give a good and representative picture about the research that has been performed. What the results show is that Norwegian research on the freshwater fishes is strongly biased towards a very few species. It is also evident that very little research effort is directed towards the species that have been listed on the Norwegian Red List, and also towards the 12 species that are considered as non-native.

It is understandable that much research effort should be directed towards species of economic interest, and also towards species that are widely distributed in the country. However, it is not to be expected and very unfortunate that almost no research activity has been directed towards a large number of species that either are rare (sometimes even red-listed), are newly invaded fish (based on human transport) to the country or to new regions, or may potentially have important functions in the ecosystem. This very biased knowledge base clearly will challenge our ability to properly manage and conserve fish diversity in Norwegian freshwater systems. This bias towards production of knowledge on a biased list of species is also evident on a global scale (Guy et al. 2021). This is particularly problematic given the climatic vulnerability of the world's freshwater fishes (Comte and Olden 2017, Staudinger et al. 2021) and the potential ecological impacts invasive non-native fishes may have (Cucherousset and Olden 2011). Why this bias in research focus has developed is not part of this study, but should clearly be a topic of further enquiry. What is evident, however, is that research effort is a direct result of the availability of funds and the geographic distribution of researches with particular interests. The development of a knowledge base at the national level should not be dependent on the interests of individual researches

and their efforts, but rather the result of long-term planning and investment by relevant authorities and institutions. The summary of research effort provided in Table 1 may indicate to funding institution where research efforts needs to be directed, and my evaluation of the previous research activity may give an indication as to what kind of knowledge is most urgently needed.

REFERENCES

- Aas Ø, Einum S, Klemetsen A, Skurdal J, editors. 2011. Atlantic salmon ecology. Blackwell Publishing Ltd, Oxford.
- Aass P. 1972. Age determination and year-class fluctuations of cisco, *Coregonus albula* L., in the Mjøsa hydroelectric reservoir, Norway. Report of the Institute of Freshwater Research Drottningholm 52:5-22.
- Aass P, Nielsen PS, Brabrand Å. 1989. Effects of river regulation on the structure of a fast-growing brown trout (*Salmo trutta*) population. Regulated Rivers: Research & Management 3:256-266.
- Amundsen PA, Knudsen R, Bryhni HT. 2010. Niche use and resource partitioning of Arctic charr, European whitefish and grayling in a subarctic lake. Hydrobiologia 650:3-14.
- Amundsen PA, Lafferty KD, Knudsen R, Primicerio R, Kristoffersen R, Klemetsen A, Kuris AM. 2013. New parasites and predators follow the introduction of two fish species to a subarctic lake: implications for food-web structure and functioning. Oecologia 171:993-1002.
- Amundsen PA. 1994. Piscivory and cannibalism in arctic charr. Journal of Fish Biology 45:181-189.
- Amundsen PA, Bøhn T, Popova OA, Staldvik FJ, Reshetnikov YS, Kashulin NA, Lukin AA. 2003a. Ontogenetic niche shifts and resource partitioning in a subarctic piscivore fish guild. Hydrobiologia 497:109-119 doi: 10.1023/a:1025465705717.
- Amundsen PA, Knudsen R, Klemetsen A. 2008. Seasonal and ontogenetic variations in resource use by two sympatric Arctic charr morphs. Environmental Biology of Fishes 83:45-55 doi: 10.1007/s10641-007-9262-1.
- Amundsen PA, Knudsen R, Kuris AM, Kristoffersen R. 2003b. Seasonal and ontogenetic dynamics in trophic transmission of parasites. Oikos 102:285-293 doi: 10.1034/j.1600-0706.2003.12182.x.
- Amundsen PA, Staldvik FJ, Lukin AA, Kashulin NA, Popova OA, Reshetnikov YS. 1997. Heavy metal contamination in freshwater fish from the border region between Norway and Russia. Science of the Total Environment 201:211-224.
- Amundsen PA, Staldvik FJ, Reshetnikov YS, Kashulin N, Lukin A, Bøhn T, Sandlund OT, Popova OA. 1999. Invasion of vendace *Coregonus albula* in a subarctic watercourse. Biological Conservation 88:405-413 doi: 10.1016/s0006-3207(98)00110-4.
- Andersen R, Muniz IP, Skurdal J. 1984. Effects of acidification on age class composition in Arctic char (*Salvelinus alpinus* (L.)) and Brown trout (*Salmo trutta* L.) in a coastal area, SW Norway. Report of the Institute of Freshwater Research Drottningholm 61:5-15.
- Appleby C, Sterud E. 1996. Parasites of white bream (*Blicca bjoerkna*), burbot (*Lota lota*) and ruffe (*Gymnocephalus cernua*) from the River Glomma, south-eastern Norway. Bulletin of the Scandinavian Society for Parasitology 6:18-24.
- Araki H, Cooper B, Blouin MS. 2007. Genetic effects of captive breeding cause a rapid, cumulative fitness decline in the wild. Science 318:100-103 doi: 10.1126/science.1145621.
- Artsdatabanken. 2018. Fremmedartslista 2018. https://www. artsdatabanken.no/fremmedartslista2018.
- Ayllon F, Kjærner-Semb E, Furmanek T, Wennevik V, Solberg MF, Dahle G, Taranger GL, Glover KA, Almen MS, Rubin CJ, Edvardsen RB, Wargelius A. 2015. The vgll3 locus controls age at maturity in wild and domesticated Atlantic salmon (*Salmo salar L.*) males. Plos Genetics 11:e1005628. doi: 10.1371/journal.pgen.1005628.
- Bakke TA, Jansen PA, Harris PD. 1996. Differences in susceptibility

of anadromous and resident stocks of Arctic charr to infections of *Gyrodactylus salaris* under experimental conditions. Journal of Fish Biology 49:341-351.

- Bakke TA, Paterson RA, Cable J. 2019. Alpine bullhead (*Cottus poecilopus* Heckel): a potential refuge for Gyrodactylus salaris Malmberg, 1957 (Monogenea). Folia Parasitologica 66: 018 doi: 10.14411/fp.2019.018.
- Barlaup BT, Åtland Å. 1996. Episodic mortality of brown trout (Salmo trutta L.) caused by sea-salt-induced acidification in western Norway: effects on different life stages within three populations. Canadian Journal of Fisheries and Aquatic Sciences 53:1835-1843.
- Barson N, Haugen TO, Vøllestad LA, Primmer CR. 2006. Contemporary isolation-by-distance but not isolation-by-time, among demes of European grayling (*Thymallus thymallus*, Linnaeus) with recent common ancestors. Evolution 63:549-556 doi: 510.1111/j.1558-5646.2008.00554.x.
- Barson NJ, Aykanat T, Hindar K, Baranski M, Bolstad GH, Fiske P, Jacq C, Jensen AJ, Johnston SE, Karlsson S, Kent M, Moen T, Niemelä E, Nome T, Næsje TF, Orell P, Romakkaniemi A, Sægrov H, Urdal K, Erkinaro J, Lien S, Primmer CR. 2015. Sex-dependent dominance at a single locus maintains variation in age at maturity in salmon. Nature 528:405-408 doi: 10.1038/nature16062.
- Belletti B, Garcia de Leaniz C, Jones J, Bizzi S, Börger L, Segura G, Castelletti A, van de Bund W, Aarestrup K, Barry J, Belka K, Berkhuysen A, Birnie-Gauvin K, Bussettini M, Carolli M, Consuegra S, Dopico E, Feierfeil T, Fernández S, Fernandez Garrido P, Garcia-Vazquez E, Garrido S, Giannico G, Gough P, Jepsen N, Jones PE, Kemp P, Kerr J, King J, Łapińska M, Lázaro G, Lucas MC, Marcello L, Martin P, McGinnity P, O'Hanley J, Olivo del Amo R, Parasiewicz P, Pusch M, Rincon G, Rodriguez C, Royte J, Schneider CT, Tummers JS, Vallesi S, Vowles A, Verspoor E, Wanningen H, Wantzen KM, Wildman L, Zalewski M. 2020. More than one million barriers fragment Europe's rivers. Nature 588:436-441 doi: 10.1038/s41586-020-3005-2.
- Berg OK, Berg M. 1989. Sea growth and time of migration of anadromous arctic char (*Salvelinus alpinus*) from the Vardnes River, in northern Norway. Canadian Journal of Fisheries and Aquatic Sciences 46:955-960.
- Berg OK, Gausen D. 1988. Life history of riverine, resident Atlantic salmon, *Salmo salar* L. Fauna Norvegica Series A 9:63-68.
- Berg V, Zerihun MA, Jørgensen A, Lie E, Dale OB, Skaare JU, Lyche JL. 2013. High prevalence of infections and pathological changes in burbot (*Lota lota*) from a polluted lake (Lake Mjøsa, Norway). Chemosphere 90:1711-1718 doi: 10.1016/j.chemosphere.2012.10.017.
- Bergström U, Olsson J, Casini M, Eriksson BK, Fredriksson R, Wennhage H, Appelberg M. 2015. Stickleback increase in the Baltic Sea - A thorny issue for coastal predatory fish. Estuarine Coastal and Shelf Science 163:134-142 doi: 10.1016/j.ecss.2015.06.017.
- Bernatchez L. 2001. The evolutionary history of brown trout (*Salmo trutta* L.) inferred from phylogeographic, nested clade, and mismatch analyses of mitochondrial DNA variation. Evolution 55:351-379.
- Bernatchez L. 2004. Ecological theory of adaptive radiation. An empirical assessment from Coregonine fishes (Salmoniformes). Pages 175-207 *in* Hendry AP, Stearns SC, editors. Evolution illuminated. Salmon and their relatives. Oxford University Press, Oxford.
- Besnier F, Solberg MF, Harvey AC, Carvalho GR, Bekkevold D, Taylor MI, Creer S, Nielsen EE, Skaala Ø, Ayllon F, Dahle G, Glover KA. 2020. Epistatic regulation of growth in Atlantic salmon revealed: a QTL study performed on the domesticated-wild interface. BMC Genetics 21:13 doi: 10.1186/s12863-020-0816-y.
- Bitz-Thorsen J, Häkli K, Bhat S, Præbel K. 2020. Allochrony as a potential driver for reproductive isolation in adaptive radiations of European whitefish ecomorphs. Ecology of Freshwater Fish 29:40-49 doi: 10.1111/ eff.12486.
- Bjærke O, Østbye K, Lampe HM, Vøllestad LA. 2010. Covariation in shape and foraging behaviour in lateral plate morphs in the three-spined stickleback. Ecology of Freshwater Fish 19:249-256 doi: 10.1111/j.1600-0633.2010.00409.x.
- Bjørn PA, Finstad B. 2002. Salmon lice, Lepeophtheirus salmonis

(Krøyer), infestation in sympatric populations of Arctic char, *Salvelinus alpinus* (L.), and sea trout, *Salmo trutta* (L.), in areas near and distant from salmon farms. Ices Journal of Marine Science 59:131-139 doi: 10.1006/jmsc.2001.1143.

- Bjørn PA, Finstad B, Kristoffersen R. 2001. Salmon lice infection of wild sea trout and Arctic char in marine and freshwaters: the effects of salmon farms. Aquaculture Research 32:947-962 doi: 10.1046/j.1365-2109.2001.00627.x.
- Bøhn T, Amundsen PA. 2001. The competitive edge of an invading specialist. Ecology 82:2150-2163 doi: 10.2307/2680222.
- Bøhn T, Amundsen PA, Sparrow A. 2008b. Competitive exclusion after invasion? Biological Invasions 10:359-368 doi: 10.1007/s10530-007-9135-8.
- Bøhn T, Sandlund OT, Amundsen PA, Primicerio R. 2004. Rapidly changing life history during invasion. Oikos 106:138-150 doi: 10.1111/j.0030-1299.2004.13022.x.
- Borgstrøm R, Garnås E, Saltveit SJ. 1985. Interactions between brown trout, *Salmo trutta* L., and minnow, *Phoxinus phoxinus* (L.) for their common prey, *Lepidurus arcticus* (Pallas). Internationale Vereinigung fuer Theoretische und Angewandte Limnologie Verhandlungen 22:2548-2552.
- Borgstrøm R, Trømborg J, Haugen TO, Rosseland BO. 2017. Plerocercoids of the cestode *Diphyllobothrium ditremum* in brown trout *Salmo trutta*: substantial increase in infection after establishment of European minnow *Phoxinus phoxinus*. Journal of Fish Biology 91:912-927 doi: 10.1111/jfb.13391.
- Braaten HFV, Akerblom S, Kahilainen KK, Rask M, Vuorenmaa J, Mannio J, Malinen T, Lidersen E, Poste AE, Amundsen PA, Kashulin N, Kashulina T, Terentyev P, Christensen G, de Wit HA. 2019. Improved environmental status: 50 years of declining fish mercury levels in boreal and subarctic Fennoscandia. Environmental Science & Technology 53:1834-1843 doi: 10.1021/acs.est.8b06399.
- Brabrand Å. 1983. Distribution of fish and food of roach Rutilus rutilus, bleak Alburnus alburnus, bream Abramis brama and ruffe Acerina cernua in Lake Vansjø, south-east Norway. Fauna (Oslo) 36:57-64.
- Brabrand Å. 1984. Microhabitat segregation between bream (*Abramis brama* (L.)) and white bream (*Blicca bjoerkna* (L.)) in a mesotrophic lake, SE Norway. Polskie Archiwum Hydrobiologii 31:99-108.
- Brabrand Å, Bakke TA, Faafeng BA. 1994. The ectoparasite *Ichthyophthirius multifiliis* and the abundance of roach (*Rutilus rutilus*) larval fish epidemics in relation to host behavior. Fisheries Research 20:49-61.
- Brabrand Å, Faafeng B. 1993. Habitat shift in roach (*Rutilus rutilus*) induced by pikeperch (*Stizostedion lucioperca*) introduction: predation risk versus pelagic behaviour. Oecologia 95:38-46.
- Brabrand Å, Faafeng B, Nilssen JPM. 1990. Relative importance of phosphorus supply to phytoplankton production: fish excretion versus external loading. Canadian Journal of Fisheries and Aquatic Sciences 47:364-372.
- Braicovich PE, Kuhn JA, Amundsen PA, Marcogliese DJ. 2016. Threespined stickleback *Gasterosteus aculeatus*, as a possible paratenic host for salmonid nematodes in a subarctic lake. Parasitology Research 115:1335-1338 doi: 10.1007/s00436-015-4854-8.
- Brevik EM, Grande M, Knutzen J, Polder A, Skaare JU. 1996. DDT contamination of fish and sediments from Lake Ørsjøen, southern Norway: Comparison of data from 1975 and 1994. Chemosphere 33:2189-2200.
- Brooks RJ, Nielsen PS, Saltveit SJ. 1989. Effect of stream regulation on population parameters of Atlantic salmon (*Salmo salar* L.) in the river Lærdalselva, western Norway. Regulated Rivers Research & Management 4:347-354.
- Bulger AJ, Lien L, Cosby BJ, Henriksen A. 1993. Brown trout (Salmo trutta) status and chemistry from the Norwegian thousand lake survay: statistical analysis. Canadian Journal of Fisheries and Aquatic Sciences 50:575-585.
- Byström P, Bergström U, Hjälten A, Ståhl S, Jonsson D, Olsson J. 2015.

Declining coastal piscivore populations in the Baltic Sea: Where and when do sticklebacks matter? Ambio 44:S462-S471 doi: 10.1007/s13280-015-0665-5.

- Byström P, Karlsson J, Nilsson P, van Kooten T, Ask J, Olofsson F. 2007. Substitution of top predators: effects of pike invasion in a subarctic lake. Freshwater Biology 52:1271-1280 doi: 10.1111/j.1365-2427.2007.01763.x.
- Bytingsvik J, Frantzen M, Gotsch A, Heimstad ES, Christensen G, Evenset A. 2015. Current status, between-year comparisons and maternal transfer of organohalogenated compounds (OHCs) in Arctic char (*Salvelinus alpinus*) from Bjørnøya, Svalbard (Norway). Science of the Total Environment 521:421-430 doi: 10.1016/j.scitotenv.2015.03.104.
- Carlson SM, Edeline E, Vøllestad LA, Haugen TO, Winfield IA, Fletcher JM, James JB, Stenseth NC. 2007. Four decades of opposing natural and human-induced artificial selection acting on Windermere pike (Esox lucius). Ecology Letters 10:512-521. doi: 510.1111/j.1461-0248.2007.01046.x.
- Carpenter SR, Kitchell JF. 1992. Trophic cascade and biomanipulation: interface of research and management a reply to the comment by DeMelo *et al.* Limnology and Oceanography 37:208-312.
- Castellani M, Heino M, Gilbey J, Araki H, Svåsand T, Glover KA. 2018. Modeling fitness changes in wild Atlantic salmon populations faced by spawning intrusion of domesticated escapees. Evolutionary Applications 11:1010-1025 doi: 10.1111/eva.12615.
- Collett R. 1875. Norges Fiske, med bemærkninger om deres udbredelse. A.W. Brøggers Bogtrykkeri, Christiania.
- Comte L, Olden JD. 2017. Climatic vulnerability of the world's freshwater and marine fishes. Nature Climate Change 7:718-723 doi: 10.1038/ nclimate3382.
- Cucherousset J, Olden JD. 2011. Ecological impacts of nonnative freshwater fishes. Fisheries 36:215-230 doi: 10.1080/03632415.2011.574578.
- Czorlich Y, Aykanat T, Erkinaro J, Orell P, Primmer CR. 2018. Rapid sexspecific evolution of age at maturity is shaped by genetic architecture in Atlantic salmon. Nature Ecology & Evolution 2:1800-1807 doi: 10.1038/ s41559-018-0681-5.
- Dahl-Hansen GAP, Rubach SH, Klemetsen A. 1994. Selective predation by pelagic Arctic char on crustacean plankton in Takvatn, northern Norway, before and after mass removal of Arctic char. Transactions of the American Fisheries Society 123:385-394.
- Darwall W, Bremerich V, De Wever A, Dell AI, Freyhof J, Gessner MO, Grossart HP, Harrison I, Irvine K, Jahnig SC, Jeschke JM, Lee JJ, Lu C, Lewandowska AM, Monaghan MT, Nejstgaard JC, Patricio H, Schmidt-Kloiber A, Stuart SN, Thieme M, Tockner K, Turak E, Weyl O. 2018. The Alliance for Freshwater Life: A global call to unite efforts for freshwater biodiversity science and conservation. Aquatic Conservation-Marine and Freshwater Ecosystems 28:1015-1022 doi: 10.1002/aqc.2958.
- Davidsen JG, Daverdin M, Arnekleiv JV, Rønning L, Sjursen AD, Koksvik JI. 2014. Riverine and near coastal migration performance of hatchery brown trout *Salmo trutta*. Journal of Fish Biology 85:586-596 doi: 10.1111/jfb.12439.
- de Meo I, Østbye K, Kahilainen KK, Hayden B, Magnus M, Poléo ABS. 2022. Resource use of crucian carp along a lake productivity gradient is related to body size, predation risk, and resource competition. Ecology of Freshwater Fish doi: 10.1111/eff.12668.
- DeMelo R, FranceR, McQueen DJ. 1992. Biomanipulation: hit or myth? Limnology and Oceanography 37:192-207.
- Dervo BK, Hegge O, Hessen DO, Skurdal J. 1991. Diel food selection of pelagic Arctic charr, *Salvelinus alpinus* (L.), and brown trout, *Salmo trutta* L., in Lake Atnsjø, SE Norway. Journal of Fish Biology 38:199-209.
- Diserud OH, Fiske P, Sægrov H, Urdal K, Aronsen T, Lo H, Barlaup BT, Niemelä E, Orell P, Erkinaro J, Lund RA, Økland F, Østborg GM, Hansen LP, Hindar K. 2019. Escaped farmed Atlantic salmon in Norwegian rivers during 1989-2013. ICES Journal of Marine Science 76:1140-1150 doi: 10.1093/icesjms/fsy202.

Dornburg A, Near TJ. 2021. The emerging phylogenetic perspective

on the evolution of Actinopterygian fishes. Annual Review of Ecology, Evolution and Systematics 52:427-452 doi: 10.1146/annurev-ecolsys-122120-122554.

- Dudgeon D, Arthington AH, Gessner MO, Kawabata ZI, Knowler DJ, Leveque C, Naiman RJ, Prieur-Richard AH, Soto D, Stiassny MLJ, Sullivan CA. 2006. Freshwater biodiversity: importance, threats, status and conservation challenges. Biological Reviews 81:163-182 doi: 10.1017/s1464793105006950.
- Dunker K, Sepulveda A, Massengill R, Rutz D. 2018. The northern pike, a prized native but disastrous invasive. Pages 356-398 *in* Skov C, Nilsson PA, editors. Biology and ecology of pike. CRC Press, Boca Raton, Florida, USA.
- Dunlop K, Eloranta AP, Schoen E, Wipfli M, Jensen JLA, Muladal R, Christensen GN. 2021a. Evidence of energy and nutrient transfer from invasive pink salmon (*Oncorhynchus gorbuscha*) spawners to juvenile Atlantic salmon (*Salmo salar*) and brown trout (*Salmo trutta*) in northern Norway. Ecology of Freshwater Fish 30:270-283 doi: 10.1111/ eff.12582.
- Dunlop KM, Wipfli M, Muladal R, Wierzbinski G. 2021b. Terrestrial and semi-aquatic scavengers on invasive Pacific pink salmon (*Oncorhynchus* gorbuscha) carcasses in a riparian ecosystem in northern Norway. Biological Invasions 23:973-979 doi: 10.1007/s10530-020-02419-x.
- Edeline E, Carlson SM, Stige LC, Winfield IJ, Fletcher JM, James JB, Haugen TO, Vøllestad LA, Stenseth NC. 2007. Trait changes in a harvested population are driven by a dynamic tug-of-war between natural and harvest selection. Proceedings of the National Academy of Sciences USA 104:15799-15804.
- Egeland TB, Rudolfsen G, Nordeide JT, Folstad I. 2015. On the relative effect of spawning asynchrony, sperm quantity, and sperm quality on paternity under sperm competition in an external fertilizer. Frontiers in Ecology and Evolution 3:77 doi: 10.3389/fevo.2015.00077.
- Eklöf JS, Sundblad G, Erlandsson M, Donadi S, Hansen JP, Eriksson BK, Bergström U. 2020. A spatial regime shift from predator to prey dominance in a large coastal ecosystem. Communications Biology 3:459 doi: 10.1038/s42003-020-01180-0.
- Eldøy SH, Bordeleau X, Lawrence MJ, Thorstad EB, Finstad AG, Whoriskey FG, Crossin GT, Cooke SJ, Aarestrup K, Rønning L, Sjursen AD, Davidsen JG. 2021. The effects of nutritional state, sex and body size on the marine migration behaviour of sea trout. Marine Ecology Progress Series 665:185-200 doi: 10.3354/meps13670.
- Eliassen RA, Johnsen HK, Mayer I, Jobling M. 1998. Contrasts in osmoregulatory capacity of two Arctic charr, *Salvelinus alpinus* (L.), strains from northern Norway. Aquaculture 168:255-269 doi: 10.1016/ s0044-8486(98)00353-6.
- Elliott JM. 1994. Quantitative ecology and the brown trout. Oxford University Press, Oxford.
- Eloranta AP, Johnsen SI, Power M, Bærum KM, Sandlund OT, Finstad AG, Rognerud S, Museth J. 2019. Introduced European smelt (*Osmerus eperlanus*) affects food web and fish community in a large Norwegian lake. Biological Invasions 21:85-98 doi: 10.1007/s10530-018-1806-0.
- Eloranta AP, Siwertsson A, Knudsen R, Amundsen PA. 2011. Dietary plasticity of Arctic charr (*Salvelinus alpinus*) facilitates coexistence with competitively superior European whitefish (*Coregonus lavaretus*). Ecology of Freshwater Fish 20:558-568 doi: 10.1111/j.1600-0633.2011.00504.x.
- Faafeng B, Hessen DO, Brabrand Å, Nilssen JP. 1990. Biomanipulation and food-web dynamics - the importance of seasonal stability. Hydrobiologia 200/201:119-128.
- Finstad AG, Forseth T, Jonsson B, Bellier E, Hesthagen T, Jensen AJ, Hessen DO, Foldvik A. 2011. Competitive exclusion along climate gradients: energy efficiency influences the distribution of two salmonid fishes. Global Change Biology 17:1703-1711 doi: 10.1111/j.1365-2486.2010.02335.x.
- Finstad AG, Hein CL. 2012. Migrate or stay: terrestrial primary productivity and climate drive anadromy in Arctic char. Global Change Biology 18:2487-2497 doi: 10.1111/j.1365-2486.2012.02717.x.

- Finstad AG, Jansen PA, Langeland A. 2000. Gillnet selectivity and size and age structure of an alpine Arctic char (*Salvelinus alpinus*) population. Canadian Journal of Fisheries and Aquatic Sciences 57:1718-1727.
- Finstad B, Heggberget TG. 1995. Seawater tolerance, migration, growth and recapture rates of wild and hatchery-reared Arctic charr (*Salvelinus alpinus* (L.). Nordic Journal of Freshwater Research 71:229-236.
- Finstad B, Jonsson N. 2001. Factors influencing the yield of smolt releases in Norway. Nordic Journal of Freshwater Research 75:37-55.
- Fjeldstad HP, Barlaup BT, Stickler M, Gabrielsen SE, Alfredsen K. 2012. Removal of weirs and the influence on physical habitat for salmonids in a Norwegian river. River Research and Applications 28:753-763 doi: 10.1002/rra.1529.
- Fjeldstad HP, Pulg U, Forseth T. 2018. Safe two-way migration for salmonids and eel past hydropower structures in Europe: a review and recommendations for best-practice solutions. Marine and Freshwater Research 69:1834-1847 doi: 10.1071/mf18120.
- Fjellheim A, Raddum GG, Barlaup BT. 1995. Dispersal, growth and mortality of brown trout (*Salmo trutta* L.) stocked in a regulated west Norwegian river. Regulated Rivers: Research & Management 10:137-145.
- Flaten AC, Davidsen JG, Thorstad EB, Whoriskey F, Rønning L, Sjursen AD, Rikardsen AH, Arnekleiv JV. 2016. The first months at sea: marine migration and habitat use of sea trout *Salmo trutta* post-smolts. Journal of Fish Biology 89:1624-1640 doi: 10.1111/jfb.13065.
- Folstad I, Hope AM, Karter A, Skorping A. 1994. Sexually selected color in male sticklebacks - a signal of both parasite exposure and parasite resistance. Oikos 69:511-515.
- Forseth T, Barlaup BT, Finstad B, Fiske P, Gjøsæter H, Falkegard M, Hindar A, Mo TA, Rikardsen AH, Thorstad EB, Vøllestad LA, Wennevik V. 2017. The major threats to Atlantic salmon in Norway. Ices Journal of Marine Science 74:1496-1513 doi: 10.1093/icesjms/fsx020.
- Forseth T, Fiske P, Barlaup B, Gjøsæter H, Hindar K, Diserud OH. 2013. Reference point based management of Norwegian Atlantic salmon populations. Environmental Conservation 40:356-366 doi:10.1017/ S0376892913000416.
- Forseth T, Ugedal O, Næsje TF, Jonsson B. 1998. Radiocaesium elimination in fish: variation among and within species. Journal of Applied Ecology 35:847-856.
- Forsgren E, Hesthagen T, Finstad AG, Wienerroither R, Nedreaas K, Bjelland O. 2018. *Ameiurus nebulosus*, vurdering av økologisk risiko. Fremmedartslista 2018. Artsdatabanken: https://www.artsdatabanken. no/fab2018/N/23 (accessed 2022, 22. April).
- Frei D, De-Kayne R, Selz OM, Seehausen O, Feulner PDG. 2022. Genomic variation from an extinct species is retained in the extant radiation following speciation reversal. Nature Ecology & Evolution 6:461-468 doi: 10.1038/s41559-022-01665-7.
- Fricke R, Eschmeyer WN, Fong JD. 2021. Eschmeyer's catalog of fishes: genera/species by family/subfamily. http://researcharchive.calacademy. org/research/ichthyology/catalog/SpeciesByFamily.asp.
- Frilund GE, Koksvik J, Rikstad A, Berger HM. 2009. *Cottus gobio* (Linnaeus, 1758), a new fish-species in Nord-Trøndelag county, Norway. Fauna Norvegica 29:55-60.
- Fromm B, Burow S, Hahn C, Bachmann L. 2014. MicroRNA loci support conspecificity of *Gyrodactylus salaris* and *Gyrodactylus thymalli* (Platyhelminthes: Monogenea). International Journal for Parasitology 44:787-793 doi: 10.1016/j.ijpara.2014.05.010.
- Frøslie A, Norheim G, Sandlund OT. 1985. Levels of selenium in relation to levels of mercury in fish from Mjøsa, a freshwater lake in southeastern Norway. Bulletin of Environmental Contamination and Toxicology 34:572-577.
- Gabler H-M, Amundsen P-A. 1999. Resource partitioning between Siberian sculpin (*Cottus poecilopus* Heckel) and Atlantic salmon parr (*Salmo salar* L.) in a sub-Arctic river, northern Norway. Ecology of Freshwater Fish 8:201-208.
- Gabler H-M, Amundsen P-A. 2010. Feeding strategies, resource utilisation and potential mechanisms for competitive coexistence of Atlantic

Fauna norvegica 42: 6-30. 2023

salmon and alpine bullhead in a sub-Arctic river. Aquatic Ecology 44:325-336 doi: 10.1007/s10452-009-9243-x.

- Garant D, Fleming IA, Einum S, Bernatchez L. 2003. Alternative male life-history tactics as potential vehicles for speeding introgression of farm salmon traits into wild populations. Ecology Letters 6:541-549 doi: 10.1046/j.1461-0248.2003.00462.x.
- Garnås E. 1983. Food composition and zooplankton selection by smelts, *Osmerus eperlanus* L., in Lake Tyrifjorden, Norway, Fauna norvegica Serie A 4:21-28.
- Glover KA, Pertoldi C, Besnier F, Wennevik V, Kent M, Skaala Ø. 2013. Atlantic salmon populations invaded by farmed escapees: quantifying genetic introgression with a Bayesian approach and SNPs. BMC Genetics 14:74 doi: 10.1186/1471-2156-14-74.
- Glover KA, Solberg MF, Besnier F, Skaala Ø. 2018. Cryptic introgression: evidence that selection and plasticity mask the full phenotypic potential of domesticated Atlantic salmon in the wild. Scientific Reports 8:13966 doi: 10.1038/s41598-018-32467-2.
- Gómez-Baggethun E, Corbera E, Reyes-García V. 2013. Traditional ecological knowledge and global environmental change: Research findings and policy implications. Ecology and Society 18(4):72 doi: 10.5751/ES-06288-180472.
- Gregersen F, Aass P, Vøllestad LA, L'Abee-Lund JH. 2006. Long-term variation in diet of Arctic char, *Salvelinus alpinus*, and brown trout, *Salmo trutta*: effects of changes in fish density and food availability. Fisheries Management and Ecology 13:243-250 doi: 10.1111/j.1365-2400.2006.00500.x.
- Gregersen F, Vøllestad LA, Østbye K, Aass P, Hegge O. 2011. Temperature and food-level effects on reproductive investment and egg mass in vendace, *Coregonus albula*. Fisheries Management and Ecology 18:263-269 doi: 10.1111/j.1365-2400.2010.00779.x.
- Guenard G, Boisclair D, Ugedal O, Forseth T, Jonsson B, Fleming IA. 2012. An experimental study of the multiple effects of brown trout *Salmo trutta* on the bioenergetics of two Arctic charr *Salvelinus alpinus* morphs. Journal of Fish Biology 81:1248-1270 doi: 10.1111/j.1095-8649.2012.03414.x.
- Guinand B, Oral M, Tougard C. 2021. Brown trout phylogenetics: A persistent mirage towards (too) many species. Journal of Fish Biology 99:298-307 doi: 10.1111/jfb.14686.
- Gulseth OA, Nilssen KJ. 2001. Life-history traits of charr, *Salvelinus alpinus*, from a High Arctic watercourse on Svalbard. Arctic 54:1-11.
- Guy CS, Cox TL, Williams JR, Brown CD, Eckelbecker RW, Glassic HC, Lewis MC, Maskill PAC, McGarvey LM, Siemiantkowski MJ. 2021. A paradoxical knowledge gap in science for critically endangered fishes and game fishes during the sixth mass extinction. Scientific Reports 11:8447 doi: 10.1038/s41598-021-87871-y.
- Hagenlund M, Østbye K, Langdal K, Hassve M, Pettersen RA, Anderson E, Gregersen F, Præbel K. 2015. Fauna crime: elucidating the potential source and introduction history of European smelt (*Osmerus eperlanus* L.) into Lake Storsjoen, Norway. Conservation Genetics 16:1085-1098 doi: 10.1007/s10592-015-0724-2.
- Halleraker JH, Saltveit SJ, Harby A, Arnekleiv JV, Fjeldstad HP, Kohler B. 2003. Factors influencing stranding of wild juvenile brown trout (*Salmo trutta*) during rapid and frequent flow decreases in an artificial stream. River Research and Applications 19:589-603 doi: 10.1002/rra.752.
- Halttunen E, Gjelland KØ, Glover KA, Johnsen IA, Serra-Llinares RM, Skaala Ø, Nilsen R, Bjørn PA, Karlsen O, Finstad B, Skilbrei OT. 2018. Migration of Atlantic salmon post-smolts in a fjord with high infestation pressure of salmon lice. Marine Ecology Progress Series 592:243-256 doi: 10.3354/meps12403.
- Hansen LP, Jonsson B, Døving KB. 1984. Migration of wild and hatchery reared smolts of Atlantic salmon, *Salmo salar* L., through lakes. Journal of Fish Biology 25:617-623.
- Haraldstad T, Kroglund F, Kristensen T, Jonsson B, Haugen TO. 2017. Diel migration pattern of Atlantic salmon (*Salmo salar*) and sea trout (*Salmo trutta*) smolts: an assessment of environmental cues. Ecology of Freshwater Fish 26:541-551 doi: 10.1111/eff.12298.

- Haugen TO. 2000b. Growth and survival effects on maturation pattern in populations of grayling with recent common ancestors. Oikos 90:107-118.
- Haugen TO, Aass P, Stenseth NC, Vøllestad LA. 2008. Changes in selection and evolutionary responses in migratory brown trout following the construction of a fish ladder. Evolutionary Applications 1:319-335 doi: 10.1111/j.1752-1457.2008.00031.x.
- Haugen TO, Rygg TA. 1996a. Food- and habitat-segregation in sympatric grayling and brown trout. Journal of Fish Biology 49:301-318.
- Haugen TO, Rygg TA. 1996b. Intra- and interspecific life history differences in sympatric grayling and brown trout in a Norwegian reservoir. Journal of Fish Biology 48:964-978.
- Haugen TO, Winfield IJ, Vøllestad LA, Fletcher JM, James JB, Stenseth NC. 2006. The ideal free pike: 50 years of fitness-maximizing dispersal in Windermere. Proceedings of the Royal Society of London, Series B 273:2917-2924 doi: 10.1098%2Frspb.2006.3659.
- Haugen TO, Winfield IJ, Vøllestad LA, Fletcher JM, James JB, Stenseth NC. 2007. Density dependence and density independence in the demography and dispersal of pike over four decades. Ecological Monographs 77:483-502 doi: 10.1890/06-0163.1.
- Hébert M-P, Beisner BE, Rautio M, Fussmann GF. 2021. Warming winters in lakes: Later ice onset promotes consumer overwintering and shapes springtime planktonic food webs. Proceedings of the National Academy of Sciences 118:e2114840118 doi: 10.1073/pnas.2114840118.
- Hedger RD, Rikardsen AH, Thorstad EB. 2017. Pop-up satellite archival tag effects on the diving behaviour, growth and survival of adult Atlantic salmon *Salmo salar* at sea. Journal of Fish Biology 90:294-310 doi: 10.1111/jfb.13174.
- Heggberget TG. 1988. Timing of spawning in Norwegian Atlantic salmon (*Salmo salar*). Canadian Journal of Fisheries and Aquatic Sciences 45:845-849.
- Heggberget TG, Økland F, Ugedal O. 1993. Distribution and migratory behaviour of adult wild and farmed Atlantic salmon (*Salmo salar*) during return migration. Aquaculture 118:73-83.
- Heggenes J, Brabrand Å, Saltveit SJ. 1991. Microhabitat use by brown trout, *Salmo trutta* L and Atlantic salmon, *S. salar* L., in a stream - a comparative-study of underwater and river bank observations. Journal of Fish Biology 38:259-266.
- Heggenes J, Qvenild T, Stamford MD, Taylor EB. 2006. Genetic structure in relation to movements in wild European grayling (*Thymallus thymallus*) in three Norwegian rivers. Canadian Journal of Fisheries and Aquatic Sciences 63:1309-1319 doi: 10.1139/f06-028.
- Heggenes J, Saltveit SJ. 1996. Predicting fish habitat use to changes in water flow: modelling critical minimum flows for Atlantic salmon, *Salmo salar*, and brown trout, *S. trutta*. Regulated Rivers: Research & Management 12:331-344.
- Heibo E, Magnhagen C, Vøllestad LA. 2005. Latitudinal variation in lifehistory traits i Eurasian perch. Ecology 86:3377-3386 doi: 10.1890/04-1620.
- Heibo E, Vøllestad LA. 2002. Life-history variation in perch (*Perca. fluviatilis* L.) in five neighbouring Norwegian lakes. Ecology of Freshwater Fish 11:270-280 doi: 10.1034/j.1600-0633.2002.00023.x.
- Hein CL, Öhlund G, Englund G. 2012. Future distribution of Arctic char *Salvelinus alpinus* in Sweden under climate change: effects of temperature, lake size and species interactions. Ambio 41:303-312 doi: 10.1007/s13280-012-0308-z.
- Hessen DO, Andersen R, Hindar K, Skurdal J. 1988. Food selection and competiton in salmonids as reflected by gill-raker number and morphology. Journal of Applied Ichytyology 4:121-129.
- Hesthagen T. 1986. Fish kills of Atlantic salmon (*Salmo salar*) and brown trout (*Salmo trutta*) in an acidified river of SW Norway. Water, Air, and Soil Pollution 30:619-628.
- Hesthagen T, Austigard A, Holmedal K. 2011a. Diurnal and seasonal

resource partitioning in young brown trout (*Salmo trutta*), Arctic charr (*Salvelinus alpinus*) and Alpine bullhead (*Cottus poecilopus*) in a subalpine lake in southeastern Norway. Boreal Environment Research 16:149-157.

- Hesthagen T, Bolstad GH, Kleiven E. 2018. Distribution of non-native brook trout (*Salvelinus fontinalis*) across Norwegian waterbodies - is it an invasive species? Fauna Norvegica 38:1-8 doi: 10.5324/fn.v38i0.2255.
- Hesthagen T, Brabrand Å. 2018. Occurrence of the brown bulhead Ameiurus nebulosus in Norway, an introduced fish species. Fauna (Oslo) 71:67-74.
- Hesthagen T, Hegge O, Skurdal J, Dervo BK. 1995. Differences in habitat utilization among native, native stocked, and non-native stocked brown trout (*Salmo trutta*) in a hydroelectric reservoir. Canadian Journal of Fisheries and Aquatic Sciences 52:2159-2167.
- Hesthagen T, Larsen BM. 2003. Recovery and re-establishment of Atlantic salmon, *Salmo salar*, in a limed Norwegian river. Fisheries Management and Ecology 10:87-95 doi: 10.1046/j.1365-2400.2003.00326.x.
- Hesthagen T, Larsen BM, Fiske P. 2011b. Liming restores Atlantic salmon (*Salmo salar*) populations in acidified Norwegian rivers. Canadian Journal of Fisheries and Aquatic Sciences 68:224-234 doi: 10.1139/ F10-133.
- Hesthagen T, Rosseland BO, Berger HM, Larsen BM. 1993. Fish community status in Norwegian lakes in relation to acidification: a comparison between interviews and actual catches by test-fishing. Nordic Journal of Freshwater Research 69:34-41.
- Hesthagen T, Saksgård R, Hegge O, Dervo BK, Skurdal J. 2004. Niche overlap between young brown trout (*Salmo trutta*) anf Siberian sculpin (*Cottus poecilopus*) and in a subalpine Norwegian river. Hydrobiologia 521:117-125.
- Hesthagen T, Sandlund OT. 1995. Current status and distribution of Arctic char Salvelinus alpinus (L.) in Norway: the effects of acidification and introductions. Nordic Journal of Freshwater Research 71:275-295.
- Hesthagen T, Sandlund OT. 1996. Osteichthyes & Agnatha. Beinfisk og kjeveløse fisk. Pages 282-292 in Aagaard K Dolmen D, editors. Limnofauna Norvegica. Katalog over norsk ferskvannsfauna. Tapir Forlag, Trondheim.
- Hesthagen T, Sandlund OT. 2007. Non-native freshwater fishes in Norway: history, consequences and perspectives. Journal of Fish Biology 71 Supplement D:173-183 doi: 10.1111/j.1095-8649.2007.01676.x.
- Hesthagen T, Sandlund OT, Brabrand Å. 2012. Occurrence and status of pikeperch *Stizostedion lucioperca* in Norway. Fauna (Oslo) 65:2-12.
- Hesthagen T, Sandlund OT, Finstad AG, Johnsen BO. 2015. The impact of introduced pike (*Esox lucius* L.) on allopatric brown trout (*Salmo trutta* L.) in a small stream. Hydrobiologia 744:223-233 doi: 10.1007/ s10750-014-2078-z.
- Hesthagen T, Vøllestad LA, Brabrand Å, Enerud J, Fjellheim A, Larsen BM, Sandlund OT, Sandaas K, Schartum E, Spikkeland I. 2021a. Utbredelsen av bekkeniøye i norske vassdrag. Fauna 74:48-67.
- Hesthagen T, Vøllestad LA, Økland F. 2020. Forekomsten av havniøye i norske elver. Fauna 73:66-81.
- Hesthagen T, Wienerroither R, O. Bjelland O, Byrkjedal I, Fiske P, Lynghammar A, Nedreaas K, Straube N. 2021b. Fisker: Vurdering av hornulke *Myoxocephalus quadricornis* for Norge. Rødlista for arter 2021. Artsdatabanken. https://www.artsdatabanken.no/lister/ rodlisteforarter/2021/28848.
- Hesthagen T, Wienerroither R, Bjelland O, Byrkjedal I, Fiske P, Lynghammar A, Nedreaas K, Straube N. 2021c. Fisker: Vurdering av lake *Lota lota* for Norge. Rødlista for arter 2021. Artsdatabanken. https://www.artsdatabanken.no/lister/rodlisteforarter/2021/27864.
- Hesthagen T, Wienerroither R, Bjelland O, Byrkjedal I, Fiske P, Lynghammar A, Nedreaas K, Straube N. 2021d. Fisker: Vurdering av laks Salmo salar for Norge. Rødlista for arter 2021. Artsdatabanken. https://www.artsdatabanken.no/lister/rodlisteforarter/2021/8149.
- Hindar A, Wright RF. 2005. Long-term records and modelling of acidification, recovery, and liming at Lake Hovvatn, Norway. Canadian Journal of Fisheries and Aquatic Sciences 62:2620-2631 doi: 10.1139/ f05-165.

Hindar K, Balstad T. 1994. Salmonid culture and interspecific hybridization. Conservation Biology 8:881-882.

- Hindar K, Jonsson B. 1993. Ecological polymorphism in Arctic charr. Biological Journal of the Linnean Society 48:63-74.
- Hindar K, Ryman N, Ståhl G. 1986. Genetic differentiation among local populations and morphotypes of Arctic charr, *Salvelinus alpinus*. Biological Journal of the Linnean Society 27:269-285.
- Hjermann DO, Bogstad B, Dingsør GE, Gjøsæter H, Ottersen G, Eikeset AM, Stenseth NC. 2010. Trophic interactions affecting a key ecosystem component: a multistage analysis of the recruitment of the Barents Sea capelin (*Mallotus villosus*). Canadian Journal of Fisheries and Aquatic Sciences 67:1363-1375 doi: 10.1139/f10-064.
- Holmen J, Olsen EM, Vøllestad LA. 2003. Interspecific competition between stream-dwelling brown trout and Alpine bullhead. Journal of Fish Biology 62:1312-1325 doi: 10.1046/j.1095-8649.2003.00112.x.
- Holter TH, Myrvold KM, Pulg U, Museth J. 2020. Evaluating a fishway reconstruction amidst fluctuating abundances. River Research and Applications 36:1748-1753 doi: 10.1002/rra.3688.
- Huitfeldt-Kaas H. 1917. Mjøsens fisker og fiskerier. Det Kongelige Videnskabers Selskabs Skrifter Trondhjem.
- Huitfeldt-Kaas H. 1918. Ferskvandsfiskenes utbredelse og indvandring i Norge, med et tillæg om krebsen. Centraltrykkeriet, Kristiania.
- Hvidsten NA, Jensen AJ, Vivås H, Bakke O, Heggberget TG. 1995. Downstream migration of Atlantic salmon smolts in relation to water flow, water temperature, moon phase and social interaction. Nordic Journal of Freshwater Research 70:38-48.
- Ieshko EP, Johnsen BO, Shulman BS, Jensen AJ, Schurov IL. 2001. The parasite fauna of an isolated population of grayling, *Thymallus thymallus* (L.) in the river Vefsna, northern Norway. Bulletin of the Scandinavian Society for Parasitology 11:37-41.
- Jakobsen PJ, Johnsen GH, Larsson P. 1988. Effects of predation risk and parasitism on the feeding ecology, habitat use, and abundance of lacustrine threespine stickleback (*Gasterosteus aculeatus*). Canadian Journal of Fisheries and Aquatic Sciences 45:426-431.
- Jalbert CS, Falke JA, López JA, Dunker KJ, Sepulveda AJ, Westley PAH. 2021. Vulnerability of Pacific salmon to invasion of northern pike (*Esox lucius*) in Southcentral Alaska. Plos One 16:e0254097 doi: 10.1371/ journal.pone.0254097.
- Jensen AJ, Johnsen BO. 1985. Growth and smolt age of Atlantic salmon (Salmo salar L.) in the glacier River Beiarelva, northern Norway. Report of the Institute of Freshwater Research Drottningholm 62:86-90.
- Jensen AJ, Zubchenko AV, Heggberget TG, Hvidsten NA, Johnsen BO, Kuzmin O, Loenko AA, Lund RA, Martynov VG, Næsje TF, Sharov AF, Økland F. 1999. Cessation of the Norwegian drift net fishery: changes observed in Norwegian and Russian populations of Atlantic salmon. ICES Journal of Marine Science 56:84-95.
- Jensen JLA, Rikardsen AH, Thorstad EB, Suhr AH, J. G. Davidsen, and R. Primicerio. 2014. Water temperatures influence the marine area use of *Salvelinus alpinus* and *Salmo trutta*. Journal of Fish Biology 84:1640-1653 doi: 10.1111/jfb.12366.
- Johnsen BO, Jensen AJ. 1991. The *Gyrodactylus* story in Norway. Aquaculture 98:289-302.
- Jonsson B. 1982. Diadromous and resident trout Salmo trutta: is their difference due to genetics? Oikos 38:297-300.
- Jonsson B, Forseth T, Ugedal O. 1999. Chernobyl radioactivity persists in fish. Nature 400:417-417.
- Jonsson B, Jonsson N. 2011. Ecology of Atlantic salmon and brown trout. Habitat as a template for life histories. Springer.
- Jonsson B, Jonsson N. 2016. Fennoscandian freshwater fishes: diversity, use, threats and management. Pages 101-119 in J. F. Craig, editor. Freshwater fisheries ecology. John Wiley & Sons Ltd.
- Jonsson B, Ruud-Hansen J. 1985. Water temperature as the primary influence on timing of seaward migrations of Atlantic salmon (*Salmo salar*) smolts. Canadian Journal of Fisheries and Aquatic Sciences 42:593-595.
- Jonsson N, Jonsson B, Skurdal J, Hansen LP. 1994. Differential response

to water current in offspring of inlet-and outlet-spawning brown trout Salmo trutta. Journal of Fish Biology 45:356-359.

- Jorde PE, Andersson A, Ryman N, Laikre L. 2018. Are we underestimating the occurrence of sympatric populations? Molecular Ecology 27:4011-4025 doi: 10.1111/mec.14846.
- Junge C, Museth J, Hindar K, Kraabøl M, Vøllestad LA. 2014. Assessing the consequences of habitat fragmentation for two migratory salmonid fishes. Aquatic Conservation: Marine and Freshwater Ecosystems 24:297-311 doi: 10.1002/aqc.2391.
- Junge C, Vøllestad LA, Barson NJ, Haugen TO, Otero J, Sætre G-P, Leder EH, Primmer CR. 2011. Strong gene flow and lack of stable population structure in the face of rapid adaptation to local temperature in a spring spawning salmonid, the European grayling (*Thymallus thymallus*). Heredity 106:460-471 doi: 10.1038/hdy.2010.160.
- Kålås S. 1995. The ecology of ruffe, *Gymnocephalus cernuus* (Pisces, Percidae) introduced to Mildevatn, Western Norway. Environmental Biology of Fishes 42:219-232.
- Kålås S, Johansen R. 1995. The common carp (*Cyprinus carpio* L.) in Norway. Fauna Norvegica Series A 16:19-28.
- Kavanagh KD, Haugen TO, Gregersen F, Jernvall J, Vøllestad LA. 2010. Contemporary temperature-driven divergence in a Nordic freshwater fish under conditions commonly thought to hinder adaptation. BMC Evolutionary Biology 10:350 doi: 10.1186/1471-2148-10-350.
- Kelly S, Moore TN, de Eyto E, Dillane M, Goulon C, Guillard J, Lasne E, McGinnity P, Poole R, Winfield IJ, Woolway RI, Jennings E. 2020. Warming winters threaten peripheral Arctic charr populations of Europe. Climatic Change 163:599-618 doi: 10.1007/s10584-020-02887-z.
- Kleiven E. 2000. Discovery of smelt *Osmerus eperlanus* in Aust-Agder with historical account and hypothesis of immigration. Fauna (Oslo) 52:214-227.
- Kleiven E. 2013. Historical information on common carp (*Cyprinus carpio*) in Norway. Fauna Norvegica 33:13-19 doi: 10.5324/fn.v33i0.1583.
- Klemetsen A. 2010. The charr problem revisited: exceptional phenotypic plasticity promotes ecological speciation in postglacial lakes. Freshwater Reviews 3:49-74 doi: 10.1608/FRJ-3.1.3.
- Klepaker T. 1995. Postglacial evolution in lateral plate morphs in Norwegian freshwater populations of the threespine stickleback (*Gasterosteus aculeatus*). Canadian Journal of Zoology 73:898-906.
- Klepaker T. 1996. Lateral plate polymorphism in marine and Estuarine populations of the threespine stickleback (*Gasterosteus aculeatus*) along the coast of Norway. Copeia 1996:832-838.
- Klepaker T, Østbye K, Bell MA. 2013. Regressive evolution of the pelvic complex in stickleback fishes: a study of convergent evolution. Evolutionary Ecology Research 15:413-435.
- Klepaker T, Østbye K, Bernatchez L, Vøllestad LA. 2012. Spatio-temporal patterns in pelvic reduction in threespine stickleback (*Gasterosteus aculeatus* L.) in Lake Storvatnet. Evolutionary Ecology Research 14:169-191.
- Knag AC, Taugbøl A. 2013. Acute exposure to offshore produced water has an effect on stress- and secondary stress responses in three-spined stickleback *Gasterosteus aculeatus*. Comparative Biochemistry and Physiology C-Toxicology & Pharmacology 158:173-180 doi: 10.1016/j. cbpc.2013.07.004.
- Knudsen R. 1995. Relationships between habitat, prey selection and parasite infection in Arctic charr (*Salvelinus alpinus*). Nordic Journal of Freshwater Research 71:333-344.
- Knudsen R, Klemetsen A. 1994. Infections of Diphyllobothrium dendriticum, Diphyllobothrium ditremum (Cestoda), and Cystidicola farionis (Nematoda) in a north Norwegian population of arctic charr (Salvelinus alpinus) during winter. Canadian Journal of Zoology-Revue Canadienne De Zoologie 72:1922-1930.
- Kolstad K, Heuch PA, Gjerde B, Gjedrem T, Salte R. 2005. Genetic variation in resistance of Atlantic salmon (*Salmo salar*) to the salmon louse *Lepeophtheirus salmonis*. Aquaculture 247:145-151 doi: 10.1016/j. aquaculture.2005.02.009.

- Koskinen MT, Ranta E, Piironen J, Veselov A, Titov S, Haugen TO, Nilsson J, Carlstein M, Primmer CR. 2000. Genetic lineages and postglacial colonization of grayling (*Thymallus thymallus*, Salmonidae) in Europe, as revealed by mitochondrial DNA analyses. Molecular Ecology 9:1609-1624 doi: 10.1046/j.1365-294x.2000.01065.x.
- Kottelat M, Freyhof J. 2007. Handbook of European freshwater fishes. Kottelat, Cornoi, Switzerland and Freyhof, Berlin, Bermany.
- Kristiansen H, Døving KB. 1996. The migration of spawning stocks of grayling, *Thymallus thymallus*, in Lake Mjøsa, Norway. Environmental Biology of Fishes 47:43-50.
- Kristoffersen AB, Qviller L, Helgesen KO, Vollset KW, Viljugrein H, Jansen PA. 2018. Quantitative risk assessment of salmon louse-induced mortality of seaward-migrating post-smolt Atlantic salmon. Epidemics 23:19-33 doi: 10.1016/j.epidem.2017.11.001.
- Kuhn JA, Frainer A, Knudsen R, Kristoffersen R, Amundsen PA. 2016. Effects of fish species composition on *Diphyllobothrium* spp. infections in brown trout - is three-spined stickleback a key species? Journal of Fish Diseases 39:1313-1323 doi: 10.1111/jfd.12467.
- L'Abée-Lund JH. 1985. Age determination and growth of the Tench *Tinca tinca* (L.) in Lake Jorkjenn, southern Norway. Fauna norvegica Serie A 6:13-17.
- L'Abée-Lund JH, Aass P, Sægrov H. 1996. Prey orientation in piscivorous brown trout. Journal of Fish Biology 48:871-877.
- L'Abée-Lund JH, Aspås H. 1999. Threshold values of river discharge and temperature for anglers' catch of Atlantic salmon, *Salmo salar* L. Fisheries Management and Ecology 6:323-333.
- L'Abée-Lund JH, Langeland A, Sægrov H. 1992. Piscivory by brown trout Salmo trutta L. and Arctic charr Salvelinus alpinus (L.) in Norwegian lakes. Journal of Fish Biology 41:91-101.
- L'Abee-Lund JH, Vøllestad LA. 1989. Life history of roach *Rutilus rutilus* in an eutrophic lake in southern Norway. Fauna (Oslo) 42:78-87.
- L'Abee-Lund JH, Vøllestad LA. 2018. Life-history plasticity in anadromous brown trout: a Norwegian perspective. Pages 251-265 *in* Lobón-Cerviá J, Sanz N, editors. Brown trout: Biology, ecology and management. John Wiley & Sons Ltd, Hoboken, NJ, USA.
- L'Abée-Lund JH, Vøllestad LA. 1985. Homing precision of roach *Rutilus rutilus* in Lake Årungen, Norway. Environmental Biology of Fishes 13:235-239.
- L'Abée-Lund JH, Vøllestad LA, Brittain JE, Kvambekk ÅS, Solvang T. 2021. Geographic variation and temporal trends in ice phenology in Norwegian lakes during the period 1890–2020. The Cryosphere 15:2333-2356 doi: 10.5194/tc-15-2333-2021.
- Lammens EHRR, van Densen WLT, Knijn R. 1990. The fish community structure in Tjeukemeer in relation to fishery and habitat utilization. Journal of Fish Biology 36:933-945.
- Langeland A. 1986. Heavy exploitation of a dense resident population of Arctic char in a mountain lake in central Norway. North American Journal of Fisheries Management 6:519-525.
- Le Rouzic A, Østbye K, Klepaker T, Hansen T, Bernatchez L, Schluter D, Vøllestad LA. 2011. Strong and consistent natural selection associated with armor reduction in sticklebacks. Molecular Ecology 20:2483-2493 doi: 10.1111/j.1365-294X.2011.05071.x.
- Lennox RJ, Thorstad EB, Diserud OH, Økland F, Cooke SJ, Aasestad I, Forseth T. 2018. Biotic and abiotic determinants of the ascent behaviour of adult Atlantic salmon transiting passable waterfalls. River Research and Applications 34:907-917 doi: 10.1002/tra.3329.
- Lien L. 1981. Biology of the minnow *Phoxinus phoxinus* and its interactions with brown trout *Salmo trutta* in Øvre Heimdalsvatn, Norway. Holarctic Ecology 4:191-200.
- Lien S, Koop BF, Sandve SR, Miller JR, Kent MP, Nome T, Hvidsten TR, Leong JS, Minkley DR, Zimin A, Grammes F, Grove H, Gjuvsland A, Walenz B, Hermansen RA, von Schalburg K, Rondeau EB, Di Genova A, Samy JKA, Vik JO, Vigeland MD, Caler L, Grimholt U, Jentoft S, Våge DI, de Jong P, Moen T, Baranski M, Palti Y, Smith DR, Yorke JA, Nederbragt AJ, Tooming-Klunderud A, Jakobsen KS, Jiang X, Fan D, Hu Y, Liberles DA, Vidal R, Iturra P, Jones SJM, Jonassen I, Maass

- Linløkken A. 1993. Efficiency of fishways and impact of dams on the migration of grayling and brown trout in the Glomma river system, south-eastern Norway. Regulated Rivers: Research & Management 8:145-153.
- Linløkken A, Haugen TO. 2006. Density and temperature dependence of gill net catch per unit effort for perch, *Perca fluviatilis*, and roach, *Rutilus rutilus*. Fisheries Management and Ecology 13:261-269 doi: 10.1111/j.1365-2400.2006.00502.x.
- Linløkken AN, T. Hesthagen T. 2011. The interactions of abiotic and biotic factors influencing perch *Perca fluviatilis* and roach *Rutilus rutilus* populations in small acidified boreal lakes. Journal of Fish Biology 79:431-448 doi: 10.1111/j.1095-8649.2011.03040.x.
- Liu Y, Olaussen JO, Skonhoft A. 2011. Wild and farmed salmon in Norway - A review. Marine Policy 35:413-418 doi: 10.1016/j.marpol.2010.11.007.
- Lobón-Cerviá J, Sanz N. 2018. Brown trout. Biology, Ecology and Management. Wiley, Hoboken, NJ, USA.
- Lysfjord G, Staurnes M. 1998. Gill Na+-K+-ATPase activity and hypoosmoregulatory ability of seaward migrating smolts of anadromous Atlantic salmon (*Salmo salar*), sea trout (*Salmo trutta*) and Arctic char (*Salvelinus alpinus*) in the Hals river, northern Norway. Aquaculture 168:279-288.
- Mäkinen H, Papakostas S, Vøllestad LA, Leder EH, Primmer CR. 2016. Plastic and evolutionary gene expression responses are correlated in European grayling (*Thymallus thymallus*) sub-populations adapted to different thermal environments. Journal of Heredity 107:82-89 doi: 10.1093/jhered/esv069.
- Mäkinen H, Sävilammi T, Papakostas S, Leder E, Vøllestad LA, Primmer CR. 2018. Modularity facilitates flexible tuning of plastic and evolutionary gene expression responses during early divergence. Genome Biology and Evolution 10:77-93 doi: 10.1093/gbe/evx278.
- Manel-La NP, Thorstad EB, Davidsen JG, Økland F, Sivertsgård R, McKinley RS, Finstad B. 2009. Vertical movements of Atlantic salmon post-smolts relative to measures of salinity and water temperature during the first phase of the marine migration. Fisheries Management and Ecology 16:147-154 doi: 10.1111/j.1365-2400.2009.00658.x.
- Mariussen E, Fjeld E, Breivik K, Steinnes E, Borgen A, Kjellberg G, Schlabach M. 2008. Elevated levels of polybrominated diphenyl ethers (PBDEs) in fish from Lake Mjøsa, Norway. Science of the Total Environment 390:132-141 doi: 10.1016/j.scitoteny.2007.09.032.
- Markovic D, Carrizo SF, Kärcher O, Walz A, David JNW. 2017. Vulnerability of European freshwater catchments to climate change. Global Change Biology 23:3567-3580 doi: 10.1111/gcb.13657.
- Mazzarella AB, Boessenkool S, Østbye K, Vøllestad LA, Trucchi E. 2016. Genomic signatures of the plateless phenotype in the threespine stickleback. Ecology and Evolution 6:3161-3173 doi: 10.1002/ece3.2072.
- Mazzarella AB, Voje KL, Hansson TH, Taugbøl A, Fischer B. 2015. Strong and parallel salinity-induced phenotypic plasticity in one generation of threespine stickleback. Journal of Evolutionary Biology 28:667-677 doi: 10.1111/jeb.12597.
- Merot C, Stenløkk KSR, Venney C, Laporte M, Moser M, Normandeau E, Arnyasi M, Kent M, Rougeux C, Flynn JM, Lien S, Bernatchez L. 2022. Genome assembly, structural variants, and genetic differentiation between lake whitefish young species pairs (*Coregonus* sp.) with long and short reads. Molecular Ecology doi: 10.1111/mec.16468.
- Mieszkowska A, Gorniak M, Jurczak-Kurek A, Zietara MS. 2018. Revision of *Gyrodactylus salaris* phylogeny inspired by new evidence for Eemian crossing between lineages living on grayling in Baltic and White sea basins. Peerj 6:e5167 doi: 10.7717/peerj.5167.
- Mo TA, Appleby C, Sterud E. 1998. Parasites of grayling (*Thymallus*) thymallus) from the Glomma river system, south-eastern Norway. Bulletin of the Scandinavian Society for Parasitology 8:6-11.
- Mo TA, Thorstad EB, Sandlund OT, Berntsen HH, Fiske P, Uglem I. 2018. The pink salmon invasion: a Norwegian perspective. Journal of Fish Biology 93:5-7 doi: 10.1111/jfb.13682.

- Moe SJ, Hobæk A, Persson J, Skjelbred B, Løvik JE. 2022. Shifted dynamics of plankton communities in a restored lake: exploring the effects of climate change on phenology through four decades. Climate Research 86:125-143 doi: 10.3354/cr01654.
- Muniz IP. 1991. Freshwater acidification: its effects on species and communities of freshwater microbes, plants and animals. Proceedings of the Royal Society of Edinburgh 97B:227-254.
- Muniz IP, Andersen R, Sullivan TJ. 1987. Physiological response of brown trout (*Salmo trutta*) spawners and postspawners to acidic aluminumrich stream water. Water, Air, and Soil Pollution 36:371-379.
- Museth J. 2001. Effects of *Ligula intestinalis* on habitat use, predation risk and catchability in European minnows. Journal of Fish Biology 59:1070-1080.
- Museth J, Hesthagen T, Sandlund OT, Thorstad EB, Ugedal O. 2007. The history of the minnow *Phoxinus phoxinus* (L.) in Norway: from harmless species to pest. Journal of Fish Biology 71 Supplement D:184-195 doi: 10.1111/j.1095-8649.2007.01673.x.
- Myhre F, Klepaker T. 2009. Body armour and lateral-plate reduction in freshwater three-spined stickleback *Gasterosteus aculeatus*: adaptations to a different buoyancy regime? Journal of Fish Biology 75:2062-2074 doi: 10.1111/j.1095-8649.2009.02404.x.
- Næsje TF, Jonsson B, Sandlund OT. 1986. Drift of cisco and whitefish larvae in a Norwegian river. Transactions of the American Fisheries Society 115:89-93.
- Næsje TF, Jonsson B, Sandlund OT, Kjellberg G. 1991. Habitat switch and niche overlap in coregonid fishes: effects of zooplankton abundance. Canadian Journal of Fisheries and Aquatic Sciences 48:2307-2315.
- Nater CR, Stubberud MW, Langangen Ø, Moe SJ, Ergon T, Vøllestad LA, Vindenes Y. 2022. Towards a future without stocking: harvest and river regulation determine long-term population viability of migratory salmonids. Climate Research 86:37-52 doi: 10.3354/cr01644.
- Nesbø CL, Fossheim T, Vøllestad LA, Jakobsen KS. 1999. Genetic divergence and phylogeographic relationships among European perch (*Perca fluviatilis*) populations reflect glacial refugia and postglacial colonization. Molecular Ecology 8:1387-1404.
- Nilssen L. 2017. Ørret. En beretning om hvordan kunstig befruktning, utenlandske gener og naiv driftighet skapte Norges nasjonalfisk. Vega Forlag, Oslo.
- Nordeng H. 1983. Solution to the "char problem" based on Arctic char (*Salvelinus alpinus*) in Norway. Canadian Journal of Fisheries and Aquatic Sciences 9:1372-1387.
- Nyman L. 1972. A new approach to the taxonomy of the "Salvelinus alpinus species complex". Report of the Institute of Freshwater Research Drottningholm 52:103-131.
- Okelsrud, A., E. Lydersen, and E. Fjeld. 2016. Biomagnification of mercury and selenium in two lakes in southern Norway. Science of the Total Environment 566:596-607 doi: 10.1016/j.scitotenv.2016.05.109.
- Olk TR, Karlsson T, Lydersen E, Økelsrud A. 2016. Seasonal variations in the use of profundal habitat among freshwater fishes in Lake Norsjø, Southern Norway, and subsequent effects on fish mercury concentrations. Environments 3:29 doi: doi.org/10.3390/environments3040029.
- Olsvik PA, Gundersen P, Andersen RA, Zachariassen KE. 2001. Metal accumulation and metallothionein in brown trout, *Salmo trutta*, from two Norwegian rivers differently contaminated with Cd, Cu and Zn. Comparative Biochemistry and Physiology C-Toxicology & Pharmacology 128:189-201 doi: 10.1016/s1532-0456(00)00191-5.
- Otero J, Jensen AJ, L'Abée-Lund JH, Stenseth NC, Storvik GO, Vøllestad LA. 2011. Quantifying the ocean, freshwater and human effects on yearto-year variability of one-sea-winter Atlantic salmon using multiple long time series from Norwegian rivers. Plos One 6:e24005 doi: 10.1371/ journal.pone.0024005.
- Papakostas S, Vøllestad LA, Bruneaux M, Aykanat T, Vanoverbeke J, Ning M, Primmer CR, Leder EH. 2014. Gene pleiotropy constrains gene expression changes in fish adapted to different thermal conditions. Nature Communications 5:4071 doi: 10.1038/ncomms5071.

Papakostas S, Vøllestad LA, Primmer CR, Leder EH. 2010. Proteomic

profiling of early life-stages of European grayling (*Thymallus thymallus*). Journal of proteome research 9:4790-7800 doi: doi: 10.1021/pr100507s.

- Parasiewicz P, Belka K, Lapinska M, Ławniczak K, Prus P, Adamczyk M, Buras P, Szlakowski J, Kaczkowski Z, Krause K, O'Keeffe J, Suska K, Ligięza J, Melcher A, O'Hanley J, Birnie-Gauvin K, Aarestrup K, Jones P, Jones J, d. Leaniz CG, Tummers J, Consuegra S, Kemp P, Schwedhelm H, Popek Z, Segura G, Vallesi S, Zalewski M, Wiśniewolski W. 2022. Over 200,000 kilometers of river-fish habitat is lost to impoundments in Europe. doi.org/10.21203/rs.3.rs-1287087/v1.
- Paulsen T, Sandlund OT, Ostborg G, Thorstad EB, Fiske P, Muladal R, Tronstad S. 2022. Growth of invasive pink salmon (*Oncorhynchus gorbuscha*) at sea assessed by scale analysis. Journal of Fish Biology 100:218-228 doi: 10.1111/jfb.14937.
- Perrin SW, Bærum KM, Helland IP, Finstad AG. 2021. Forecasting the future establishment of invasive alien freshwater fish species. Journal of Applied Ecology 58:2404-2414 doi: 10.1111/1365-2664.13993.
- Persson L, Amundsen PA, De Roos AM, Klemetsen A, Knudsen R, Primicerio R. 2007. Culling prey promotes predator recovery -Alternative states in a whole-lake experiment. Science 316:1743-1746 doi: 10.1126/science.1141412.
- Persson L, Amundsen PA, De Roos AM, Knudsen R, Primicerio R, Klemetsen A. 2013. Density-dependent interactions in an Arctic charbrown trout system: competition, predation, or both? Canadian Journal of Fisheries and Aquatic Sciences 70:610-616 doi: 10.1139/cjfas-2012-0175.
- Pethon P. 2019. Aschehougs store fiskebok. Artsfiske. Artsbestemmelse. Artsutbredelse. Aschehoug, Oslo.
- Pettersen RA, Hytterød S, Vøllestad LA, Mo TA. 2013. Osmoregulatory disturbances in Atlantic salmon, *Salmo salar* L., caused by the monogenean *Gyrodactylus salaris*. Journal of Fish Diseases 36:67-70 doi: 10.1111/j.1365-2761.2012.01441.x.
- Pettersen RA, Junge C, Østbye K, Mo TA, Vøllestad LA. 2021. Genetic population structure of the monogenean parasite *Gyrodactylus thymalli* and its host European grayling (*Thymallus thymallus*) in a large Norwegian lake. Hydrobiologia 848:547-561 doi: 10.1007/s10750-020-04431-7.
- Pettersen RA, Mo TA, Hansen H, Vøllestad LA. 2015. Genetic population structure of Gyrodactylus thymalli (Monogenea) in a large Norwegian river system. Parasitology 142:1693-1702 doi: 10.1017/ s003118201500133x.
- Pettersen RA, Østbye K, Holmen J, Vøllestad LA, Mo TA. 2016. *Gyrodactylus* spp. diversity in native and introduced minnow (*Phoxinus* phoxinus) populations: no support for "the enemy release" hypothesis. Parasites & Vectors 9:51 doi: 10.1186/s13071-016-1306-y.
- Pilla RM, Williamson CE, Adamovich BV, Adrian R, Anneville O, Chandra S, Colom-Montero W, Devlin SP, Dix MA, Dokulil MT, Gaiser EE, Girdner SF, Hambright KD, Hamilton DP, Havens K, Hessen DO, Higgins SN, Huttula TH, Huuskonen H, Isles PDF, Joehnk KD, Jones ID, Keller WB, Knoll LB, Korhonen J, Kraemer BM, Leavitt PR, Lepori F, Luger MS, Maberly SC, Melack JM, Melles SJ, Müller-Navarra DC, Pierson DC, Pislegina HV, Plisnier P-D, Richardson DC, Rimmer A, Rogora M, Rusak JA, Sadro S, Salmaso N, Saros JE, Saulnier-Talbot É, Schindler DE, Schmid M, Shimaraeva SV, Silow EA, Sitoki LM, Sommaruga R, Straile D, Strock KE, Thiery W, Timofeyev MA, Verburg P, Vinebrooke RD, Weyhenmeyer GA, Zadereev E. 2020. Deeper waters are changing less consistently than surface waters in a global analysis of 102 lakes. Scientific Reports 10:20514 doi: 10.1038/ s41598-020-76873-x.
- Poleo ABS. 1993. The crucian carp a true drunkard in the Norwegian fauna. Fauna (Oslo) 46:138-144.
- Poléo ABS, Østbye K, Øxnevad SA, Andersen R, Heibo E, Vøllestad LA. 1997. Toxicity of acid aluminium-rich water to seven freshwater fish species: a comparative laboratory study. Environmental Pollution 96:129-139.
- Poleo ABS, Øxnevad SA, Østbye K, Heibo E, Andersen RA, Vøllestad LA. 1995. Body morphology of crucian carp *Carassius carassius* in lakes with or without piscivorous fish. Ecography 18:225-229.

Poléo ABS, Schjolden J, Sørensen J, Nilsson GE. 2017. The high tolerance to aluminium in crucian carp (*Carassius carassius*) is associated with its ability to avoid hypoxia. Plos One 12: e0179519 doi: 10.1371/journal. pone.0179519.

Præbel K, Couton M, Knudsen R, Amundsen PA. 2016. Genetic consequences of allopatric and sympatric divergence in Arctic charr (*Salvelinus alpinus* (L.)) from Fjellfrøsvatn as inferred by microsatellite markers. Hydrobiologia 783:257-267 doi: 10.1007/s10750-016-2648-3.

Qvenild T. 1994. Ørret og ørretfiske. Achehoug, Oslo.

- Raddum GG, Fjellheim A. 1995. Artificial deposition of eggs of Atlantic salmon (*Salmo salar* L) in a regulated Norwegian river - hatching, dispersal and growth of the fry. Regulated Rivers-Research & Management 10:169-180.
- Rahel FJ. 2002. Homogenization of freshwater faunas. Annual Review of Ecology and Systematics 33:291-315.
- Refseth UH, Nesbø CL, Stacy JE, Vøllestad LA, Fjeld E, Jakobsen KS. 1998. Genetic evidence for different migration routes of freshwater fish into Norway revealed by analysis of current perch (*Perca fluviatilis*) populations in Scandinavia. Molecular Ecology 7:1015-1027.
- Reid AJ, Carlson AK, Creed IF, Eliason EJ, Gell PA, Johnson PTJ, Kidd KA, MacCormack TJ, Olden JD, Ormerod SJ, Smol JP, Taylor WW, Tockner K, Vermaire JC, Dudgeon D, Cooke SJ. 2019. Emerging threats and persistent conservation challenges for freshwater biodiversity. Biological Reviews 94:849-873 doi 10.1111/brv.12480.
- Rikardsen AH, Righton D, Strøm JF, Thorstad EB, Gargan P, Sheehan T, Økland F, Chittenden CM, Hedger RD, Næsje TF, Renkawitz M, Sturlaugsson J, Caballero P, Baktoft H, Davidsen JG, Halttunen E, Wright S, Finstad B, Aarestrup K. 2021. Redefining the oceanic distribution of Atlantic salmon. Scientific Reports 11:12266. doi: https:// doi.org/10.1038/s41598-021-91137-y
- Roberge C, Normandeau E, Einum S, Guderley H, Bernatchez L. 2008. Genetic consequences of interbreeding between farmed and wild Atlantic salmon: insights from the transcriptome. Molecular Ecology 17:314-324.
- Robertsen G, Hansen H, Bachmann L, Bakke TA. 2007. Arctic charr (*Salvelinus alpinus*) is a suitable host for *Gyrodactylus salaris* (Monogenea, Gyrodactylidae) in Norway. Parasitology 134:257-267.
- Robertsen G, Kvingedal E, Einum S. 2011. Is there genetic variation in the response to competition intensity in juvenile brown trout *Salmo trutta*? Journal of Fish Biology 78:635-646 doi: 10.1111/j.1095-8649.2010.02886.x.
- Rødland JT. 1983. A redescription of the cestodes *Proteocephalus filicollis* (Rudolphi) from *Gasterosteus aculeatus* L, and *P. ambiguus* (Dujardin) from *Pungitius pungitius* (L). Zoologica Scripta 12:19-23.
- Rosseland BO, Hindar A. 1988. Liming of lakes, rivers and catchments in Norway. Water, Air, and Soil Pollution 41:165-188.
- Rosseland BO, Kroglund F, Staurnes M, Hindar K, Kvellestad A. 2001. Tolerance to acid water among strains and life stages of Atlantic salmon (*Salmo salar* L.). Water, Air, and Soil Pollution 130:899-904.
- Rosseland BO, Skogheim OK. 1984. A comparative study on salmonid fish species in acid aluminium-rich water. II. Physiological stress and mortality of one- and two-year old fish. Report of the Institute of Freshwater Research Drottningholm 61:186-194.
- Rosseland BO, Skogheim OK, Kroglund F, Hoell E. 1986. Mortality and physiological stress of year-classes of landlocked and migratory Atlantic salmon, brown trout and brook trout in acidic aluminum-rich soft water. Water, Air, and Soil Pollution 30:751-756.
- Ryman N. 1981. Conservation of genetic resources: experiences from the brown trout (*Salmo trutta*). Ecological Bulletin (Stockholm) 34:61-74.
- Ryman N, Laikre L. 1991. Effects of supportive breeding on the genetically effective populations size. Conservation Biology 5:325-329.
- Ryman N, Utter F. 1987. Populations genetics and fishery management. University of Wahington Press, Seattle and London.
- Saksgård R, Hesthagen T. 1995. Differences in response to liming in a lake-dwelling fish community. Water, Air, and Soil Pollution 85:973-978.

- Saksgård R, Hesthagen T. 2004. A 14-year study of habitat use and diet of brown trout (*Salmo trutta*) and Arctic charr (*Salvelinus alpinus*) in Lake Atnsjøen, a subalpine Norwegian lake. Hydrobiologia 521:187-199.
- Saltveit SJ, Halleraker JH, Arnekleiv JV, Harby A. 2001. Field experiments on stranding in juvenile Atlantic salmon (*Salmo salar*) and brown trout (*Salmo trutta*) during rapid flow decreases caused byhydropeaking. Regulated Rivers-Research & Management 17:609-622.
- Sanchez-Hernandez J, Gabler H-M, Amundsen P-A. 2016. Food resource partitioning between stream-dwelling Arctic charr Salvelinus alpinus (L.), Atlantic salmon Salmo salar L. and alpine bullhead Cottus poecilopus Heckel, 1836: an example of water column segregation. Hydrobiologia 783:105-115 doi: . 10.1007/s10750-015-2547-z.
- Sandlund OT, Berntsen HH, Fiske P, Kuusela J, Muladal R, Niemelä E, Uglem I, Forseth T, Mo TA, Thorstad EB, Veselov AE, Vollset KW, Zubchenko AV. 2019. Pink salmon in Norway: the reluctant invader. Biological Invasions 21:1033-1054 doi: 10.1007/s10530-018-1904-z.
- Sandlund OT, Eloranta AP, Borgstrøm R, Hesthagen T, Johnsen S, Museth J, Rognerud S. 2016a. The trophic niche of Arctic charr in large southern Scandinavian lakes is determined by fish community and lake morphometry. Hydrobiologia 783:117-130 doi: 10.1007/s10750-016-2646-5.
- Sandlund OT, Gunnarson K, Jónasson PM, Jonsson B, Lindem T, Magnússon KP, Malmquist HJ, Sigurjónsdóttir H, Skúlason S, Snorrason SS. 1992. The arctic charr *Salvelinus alpinus* in Thingvallavatn. Oikos 64:305-351.
- Sandlund OT, Haugerud E, Rognerud S, Borgstrøm R. 2013a. Arctic charr (*Salvelinus alpinus*) squeezed in a complex fish community dominated by perch (*Perca fluviatilis*). Fauna Norvegica 33:1-11 doi: 10.5324/ fn.v33i0.1579.
- Sandlund OT, Hesthagen T, Brabrand Å. 2013b. Coregonid introductions in Norway: well-intended and successful, but destructive. Pages 345-362 *in* Wanzenbock J, Winfield IJ, editors. Biology and Management of Coregonid Fishes - 2011. E Schweizerbart'sche Verlagsbuchhandlung, Stuttgart.
- Sandlund OT, Hesthagen T, Brabrand Å. 2013c. Fish and management principles: the spread of whitefish and vendace in Norway. Fauna 66:22-33.
- Sandlund OT, Klyve L, Næsje TF. 1985. Growth, habitat and food of burbot *Lota lota* in Lake Mjøsa. Fauna 38:37-43.
- Sandlund OT, Museth J, Øistad S. 2016b. Migration, growth patterns, and diet of pike (*Esox lucius*) in a river reservoir and its inflowing river. Fisheries Research 173, Part 1:53-60 doi: 10.1016/j.fishres.2015.08.010.
- Sandlund OT, Næsje TF, Kjellberg G. 1987. The size selection of *Bosmina longispina* and *Daphnia galeata* by co-occurring cisco (*Coregonus albula*), whitefish (*C. lavaretus*) and smelt (*Osmerus eperlanus*). Archiv für Hydrobiologie 110:357-363.
- Sandlund OT, Stang YG, Kjellberg G, Næsje TF, Hambo MU. 2005. European smelt (*Osmerus eperlanus*) eats all; eaten by all: Is it a key species in lakes? Pages 432-436 *in* Jones J, editor. International Association of Theoretical and Applied Limnology, Vol 29, Pt 1, Proceedings.
- Sandodden R, Brazier M, Sandvik M, Moen A, Wist AN, Adolfsen P. 2018. Eradication of *Gyrodactylus salaris* infested Atlantic salmon (*Salmo salar*) in the Rauma River, Norway, using rotenone. Management of Biological Invasions 9:67-77 doi: 10.3391/mbi.2018.9.1.07.
- Sandøy S, Langåker RM. 2001. Atlantic salmon and acidification in southern Norway: a disaster in the 20th century, but a hope for the future. Water, Air, and Soil Pollution 130:1343-1348.
- Sandvik H, Dolmen D, Elven R, Falkenhaug T, Forsgren E, Hansen H, Hassel K, Husa V, Kjaerstad G, Odegaard F, Pedersen HC, Solheim H, Stokke BG, Asen PA, Astrom S, Brandrud TE, Elven H, Endrestol A, Finstad A, Fredriksen S, Gammelmo O, Gjershaug JO, Gulliksen B, Hamnes I, Hatteland BA, Hegre H, Hesthagen T, Jelmert A, Jensen TC, Johnsen SI, Karlsbakk E, Magnusson C, Nedreaas K, Norden B, Oug E, Pedersen O, Pedersen PA, Sjotun K, Skei JK, Solstad H, Sundheim L, Swenson JE, Syvertsen PO, Talgo V, Vandvik V, Westergaard KB,

Wienerroither R, Ytrehus B, Hilmo O, Henriksen S, Gederaas L. 2019. Alien plants, animals, fungi and algae in Norway: an inventory of neobiota. Biological Invasions 21:2997-3012 doi: 10.1007/s10530-019-02058-x.

- Sandvik H, Gederaas L, Hilmo O. 2017. Guidelines for the Generic Ecological Impact Assessment of Alien Species, version 3.5. Trondheim: Norwegian Biodiversity Information Centre.
- Sanz N. 2018. Phylogeographic history of brown trout: A review. Pages 17-63 *in* J. Lobón-Cerviá and N. Sanz, editors. Brown trout: Biology, ecology and management. Wiley, Hoboken, NJ, USA.
- Sävilammi T, Primmer CR, Varadharajan S, Guyomard R, Guiguen Y, Sandve SR, Vøllestad LA, Papakostas S, Lien S. 2019. The chromosome-level genome assembly of European grayling reveals aspects of a unique genome evolution process within salmonids. G3 Genes Genomes Genetics 9:1283-1294 doi: 10.1534/g3.118.200919.
- Serbezov D, Jorde PE, Bernatchez L, Olsen EM, Vøllestad LA. 2012a. Life history and demographic determinants of effective/census size ratios as exemplified by brown trout (*Salmo trutta*). Evolutionary Applications 5:607-618 doi: 10.1111/j.1752-4571.2012.00239.x.
- Serbezov D, Jorde PE, Bernatchez L, Olsen EM, Vøllestad LA. 2012b. Short-term genetic changes: evaluating effective population size estimates in a comprehensively described brown trout (*Salmo trutta*) population. Genetics 191:579-592 doi: 10.1534/genetics.1111.136580.
- Serra-Llinares RM, Bøhn T, Karlsen O, Nilsen R, Freitas C, Albretsen J, Haraldstad T, Thorstad EB, Elvik KMS, Bjørn PA. 2020. Impacts of salmon lice on mortality, marine migration distance and premature return in sea trout. Marine Ecology Progress Series 635:151-168 doi: 10.3354/meps13199.
- Sharma CM, Borgstrøm R. 2008a. Increased population density of pike *Esox lucius* - a result of selective harvest of large individuals. Ecology of Freshwater Fish 17:590-596 doi: 10.1111/j.1600-0633.2008.00310.x.
- Sharma CM, Borgstrøm R. 2008b. Shift in density, habitat use, and diet of perch and roach: An effect of changed predation pressure after manipulation of pike. Fisheries Research 91:98-106 doi: 10.1016/j. fishres.2007.11.011.
- Sharma CM, Borgstrøm R, Huitfeldt JS, Rosseland BO. 2008. Selective exploitation of large pike *Esox lucius* - Effects on mercury concentrations in fish populations. Science of the Total Environment 399:33-40 doi: 10.1016/j.scitotenv.2008.03.026.
- Sharma CM, Rosseland BO, Almvik M, Eklo OM. 2009. Bioaccumulation of organochlorine pollutants in the fish community in Lake Årungen, Norway. Environmental Pollution 157:2452-2458 doi: 10.1016/j. envpol.2009.03.007.
- Sharma S, Blagrave K, Magnuson JJ, O'Reilly CM, Oliver S, Batt RD, Magee MR, Straile D, Weyhenmeyer GA, Winslow L, Woolway RI. 2019. Widespread loss of lake ice around the Northern Hemisphere in a warming world. Nature Climate Change 9:227-231 doi: 10.1038/ s41558-018-0393-5.
- Sharma S, Magnuson JJ. 2014. Oscillatory dynamics do not mask linear trends in the timing of ice breakup for Northern Hemisphere lakes from 1855 to 2004. Climatic Change 124:835-847.
- Siwertsson A, Knudsen R, Præbel K, Adams CE, Newton J, Amundsen PA. 2013. Discrete foraging niches promote ecological, phenotypic, and genetic divergence in sympatric whitefish (*Coregonus lavaretus*). Evolutionary Ecology 27:547-564 doi: 10.1007/s10682-012-9607-x.
- Siwertsson A, Refsnes B, Frainer A, Amundsen PA, Knudsen R. 2016. Divergence and parallelism of parasite infections in Arctic charr morphs from deep and shallow lake habitats. Hydrobiologia 783:131-143 doi: 10.1007/s10750-015-2563-z.
- Skaala Ø, Jørstad KE. 1987. Fine-spotted brown trout (Salmo trutta L.): its phenotypic description and biochemical genetic variation. Canadian Journal of Fisheries and Aquatic Sciences 44:1775-1779.
- Skaala Ø, Makhrov AA, Karlsen T, Jørstad KE, Altukhov YP, Politov DV, Kuzishin KV, Novikov GG. 1998. Genetic comparison of salmon from the White Sea and north-western Atlantic Ocean. Journal of Fish Biology 53:569-580.

- Skaala Ø, Solberg G. 1997. Biochemical genetic variability and taxonomy of a marmorated salmonid in River Otra, Norway. Nordic Journal of Freshwater Research 73:3-12.
- Skarstein F, Folstad I. 1996. Sexual dichromatism and the immunocompetence handicap: An observational approach using Arctic charr. Oikos 76:359-367.
- Skarstein F, Folstad I, Liljedal S, Grahn M. 2005. MHC and fertilization success in the Arctic charr (*Salvelinus alpinus*). Behavioral Ecology and Sociobiology 57:374-380 doi: 10.1007/s00265-004-0860-z.
- Skilbrei OT, Heino M, Svåsand T. 2015. Using simulated escape events to assess the annual numbers and destinies of escaped farmed Atlantic salmon of different life stages from farm sites in Norway. Ices Journal of Marine Science 72:670-685 doi: 10.1093/icesjms/fsu133.
- Skogheim OK, Rosseland BO, Sevaldrud IH. 1984. Deaths of spawners of Atlantic salmon (*Salmo salar* L.) in River Ogna, SW Norway, caused by acidified aluminium-rich water. Report of the Institute of Freshwater Research Drottningholm 61:195-202.
- Skov C, Nilsson PA, editors. 2018. Biology and ecology of pike. CRC Press, Boca Raton, Florida, USA.
- Skurdal J, Qvenild T, Skogheim OK. 1985. Mercury accumulation in 5 species of fresh-water fish in Lake Tyrifjorden, southeast Norway, with emphasis on their suitability as test organisms. Environmental Biology of Fishes 14:233-237.
- Smalås A, Strøm JF, Amundsen PA, Dieckmann U, Primicerio R. 2020. Climate warming is predicted to enhance the negative effects of harvesting on high-latitude lake fish. Journal of Applied Ecology 57:270-282 doi: 10.1111/1365-2664.13535.
- Solås MR, Skoglund H, Salvanes AGV. 2019. Can structural enrichment reduce predation mortality and increase recaptures of hatchery-reared Atlantic salmon *Salmo salar* L. fry released into the wild? Journal of Fish Biology 95:575-588 doi: 10.1111/jfb.14004.
- Soleng A, Bakke TA. 1998. The susceptibility of three-spined stickleback (Gasterosteus aculeatus), nine-spined stickleback (Pungitius pungitius) and flounder (Platichthys flesus) to experimental infections with the monogenean Gyrodactylus salaris. Folia Parasitologica 45:270-274.
- Sollid J, Weber RE, Nilsson GE. 2005. Temperature alters the respiratory surface area of crucian carp *Carassius carassius* and goldfish *Carassius auratus*. Journal of Experimental Biology 208:1109-1116 doi: 10.1242/ jeb.01505.
- Sønstebø JH, Borgstrøm R, Heun M. 2007. Genetic structure of brown trout (*Salmo trutta* L.) from the Hardangervidda mountain plateau (Norway) analyzed by microsatellite DNA: a basis for conservation guidelines. Conservation Genetics 8:33-44 doi: 10.1007/s10592-006-9145-6.
- Sønstebø JH, Borgstrøm R, Heun M. 2008. High genetic introgression in alpine brown trout (*Salmo trutta* L.) populations from Hardangervidda, Norway. Ecology of Freshwater Fish 17:174-183 doi: 10.1111/j.1600-0633.2007.00271.x.
- Spikkeland I, Basnes SH. 2009. Asp *Aspius aspius* recorded in the Halden River system, south-eastern Norway. Fauna (Oslo) 62:66-71.
- Staudinger MD, Lynch AJ, Gaichas SK, Fox MG, Gibson-Reinemer D, Langan JA, Teffer AK, Thackeray SJ, Winfield IJ. 2021. How does climate change affect emergent properties of aquatic ecosystems? Fisheries 46:423-441 doi: 10.1002/fsh.10606.
- Sterud E, Appleby C. 1996. Parasites of common asp (Aspius aspius), bream (Abramis brama) and zander (Stizostedion lucioperca) from the River Nitelva, south-eastern Norway. Bulletin of the Scandinavian Society for Parasitology 6:134-138.
- Sterud E, Jørgensen A. 2006. Pumpkinseed *Lepomis gibbosus* (Linnaeus, 1758) (Centrarchidae) and associated parasites introduced to Norway. Aquatic Invasions 1:278-280.
- Strøm JF, Thorstad EB, Chafe G, Sørbye SH, Righton D, Rikardsen AH, Carr J. 2017. Ocean migration of pop-up satellite archival tagged Atlantic salmon from the Miramichi River in Canada. Ices Journal of Marine Science 74:1356-1370 doi: 10.1093/icesjms/fsw220.

- Strøm JF, Thorstad EB, Rikardsen AH. 2020. Thermal habitat of adult Atlantic salmon Salmo salar in a warming ocean. Journal of Fish Biology 96:327-336 doi: 10.1111/jfb.14187.
- Svärdson G. 1998. Postglacial dispersal and reticulate evolution of Nordic Coregonids. Nordic Journal of Freshwater Research 74:3-32.
- Svenning MA, Aas M, Borgstrøm R. 2015. First records of three-spined stickleback *Gasterosteus aculeatus* in Svalbard freshwaters: An effect of climate change? Polar Biology 38:1937-1940 doi: 10.1007/s00300-015-1752-6.
- Taugbøl A, Arntsen T, Østbye K, Vøllestad LA. 2014. Small changes in gene expression of targeted osmoregulatory genes when exposing marine and freshwater threespine stickleback (*Gasterosteus aculeatus*) to abrupt salinity transfers. Plos One 9:e106894 doi: 10.1371/journal. pone.0106894.
- Thomas SM, Kiljunen M, Malinen T, Eloranta AP, Amundsen PA, Lodenius M, Kahilainen KK. 2016. Food-web structure and mercury dynamics in a large subarctic lake following multiple species introductions. Freshwater Biology 61:500-517 doi: 10.1111/fwb.12723.
- Thorstad EB, Næsje TF, Leinan I. 2007. Long-term effects of catchand-release angling on Atlantic salmon during different stages of return migration. Fisheries Research 85:330-334 doi: 10.1016/j. fishres.2007.02.010.
- Thorstad EB, Todd CD, Uglem I, Bjørn PA, Gargan PG, Vollset KW, Halttunen E, Kålås S, Berg M, Finstad B. 2016. Marine life of the sea trout. Marine Biology 163:47 doi: 10.1007/s00227-016-2820-3.
- Torrissen O, Jones S, Asche F, Guttormsen A, Skilbrei OT, Nilsen F, Horsberg TE, Jackson D. 2013. Salmon lice - impact on wild salmonids and salmon aquaculture. Journal of Fish Diseases 36:171-194 doi: 10.1111/jfd.12061.
- Traaen TS, Frogner T, Hindar A, Kleiven E, Lande A, Wright RF. 1997. Whole-catchment liming at Tjønnstrond, Norway: An 11-year record. Water Air and Soil Pollution 94:163-180.
- Ugedal O, Forseth T, Jonsson B. 1997. A functional model of radiocesium turnover in brown trout. Ecological Applications 7:1002-1016.
- Vähä JP, Erkinaro J, Falkegard M, Orell P, Niemelä E. 2017. Genetic stock identification of Atlantic salmon and its evaluation in a large population complex. Canadian Journal of Fisheries and Aquatic Sciences 74:327-338 doi: 10.1139/cjfas-2015-0606.
- van Leeuwen CHA, Dalen K, Museth J, Junge C, Vøllestad LA. 2018. Habitat fragmentation has interactive effects on the population genetic diversity and individual behaviour of a freshwater salmonid fish. River Research and Applications 34:60-68 doi: 10.1002/tra.3226.
- van Leeuwen CHA, Museth J, Sandlund OT, Qvenild T, Vøllestad LA. 2016. Mismatch between fishway operation and timing of fish movements: a risk for cascading effects in partial migration systems. Ecology and Evolution 6:2414-2425 doi: 10.1002/ece3.1937.
- Varadharajan S, Sandve SR, Gillard G, Tørresen OK, Mulugeta T, Hvidsten TR, Lien S, Vøllestad LA, Jentoft S, Nederbragt AJ, Jakobsen KS. 2018. The grayling genome reveals selection on gene expression regulation after whole genome duplication. Genome Biology and Evolution 10:2785-2800 doi: 10.1093/gbe/evy201.
- Voje KL, Mazzarella AB, Hansen TF, Østbye K, Klepaker T, Bass A, Herland A, Bærum KM, Gregersen F, Vøllestad LA. 2013. Adaptation and constraint in a stickleback radiation. Journal of Evolutionary Biology 26:2396-2414 doi: 10.1111/jeb.12240.
- Vøllestad LA. 1985. Biology of ruffe Acerina cernua in the Halden river system Norway. Fauna 38:13-17.
- Vøllestad LA. 1992. Age, growth and food of the burbot Lota lota in two eutrophic lakes in southeast Norway. Fauna norvegica Serie A 13:13-18.
- Vøllestad LA. 2018. Understanding brown trout population genetic structure: A Northern-European Perspective. Pages 127-144 *in* Lobón-Cerviá J, Sanz N, editors. Brown trout: Biology, ecology and managment. John Wiley & sons Ltd., Hoboken, NJ, USA.
- Vøllestad LA., Hesthagen T. 2001. Stocking of freshwater fish in Norway: management goals and effects. Nordic Journal of Freshwater Research 75:143-152.

- Vøllestad LA, Hirst D, L'Abée-Lund JH, Armstrong JD, Maclean JC, Youngson A, Stenseth NC. 2009. Divergent trends in anadromous salmonid populations in Norwegian and Scottish rivers. Proceedings of the Royal Society of London, Series B 276:1021-1027 doi: 1010.1098/ rspb.2008.1600.
- Vøllestad LA, L'Abée-Lund JH. 1987. Reproductive biology of streamspawning roach, *Rutilus rutilus*. Environmental Biology of Fishes 18:219-227.
- Vøllestad LA, J. H. L'Abée-Lund JH. 1994. Evolution of the life history of Arctic charr Salvelinus alpinus. Evolutionary Ecology 8:315-327.
- Vøllestad LA, Primmer CR. 2019. Understanding local adaptation in a freshwater salmonid fish: evolution of a research programme. ICES Journal of Marine Science 76:1404-1414 doi: 10.1093/icesjms/fsz037.
- Vøllestad LA, Serbezov D, Bass A, Bernatchez L, Olsen EM, Taugbøl A. 2012. Small-scale dispersal and population structure in streamliving brown trout (*Salmo trutta*) inferred by mark–recapture, pedigree reconstruction, and population genetics. Canadian Journal of Fisheries and Aquatic Sciences 69:1513-1524 doi: 10.1139/f2012-073.
- Vøllestad LA, Skurdal J, L'Abee-Lund JH. 2018. 10 års erfaring med najonale laksevassdrag - virker systemet? Vann 2018 (1):102-117.
- Vøllestad LA, Skurdal J, L'Abée-Lund JH. 2014. Evaluation of a new management scheme for Norwegian Atlantic salmon Salmo salar. Fisheries Management and Ecology 21:133-139 doi: 10.1111/fme.12057.
- Vøllestad LA, Skurdal J, Qvenild T. 1986. Habitat use, growth, and feeding of pike (*Esox lucius* L.) in four Norwegian lakes. Archiv für Hydrobiologie 108:107-117.
- Vollset KW, Halttunen E, Finstad B, Karlsen Ø, Bjørn PA, Dohoo I. 2017. Salmon lice infestations on sea trout predicts infestations on migrating salmon post-smolts. Ices Journal of Marine Science 74:2354-2363 doi: 10.1093/icesjms/fsx090.
- Vollset KW, Qviller L, Skar B, Barlaup BT, Dohoo I. 2018. Parasitic sea louse infestations on wild sea trout: separating the roles of fish farms and temperature. Parasites & Vectors 11:609-609.
- Vonlanthen P, Bittner D, Hudson AG, Young KA, Muller R, Lundsgaard-Hansen B, Roy D, Di Piazza S, Largiader CR, Seehausen O. 2012. Eutrophication causes speciation reversal in whitefish adaptive radiations. Nature (London) 482:357-362 doi: 10.1038/nature10824.
- Vuorinen J, Berg OK. 1989. Genetic-divergence of anadromous and nonanadromous Atlantic salmon (*Salmo salar*) in the river Namsen, Norway. Canadian Journal of Fisheries and Aquatic Sciences 46:406-409.
- Watz J, Aldvén D, Andreasson P, Aziz K, Blixt M, Calles O, Lund Bjørnås K, Olsson I, Österling M, Stålhammar S, Tielman J, Piccolo JJ. 2022. Atlantic salmon in regulated rivers: Understanding river management through the ecosystem services lens. Fish and Fisheries 23:478-491 doi: 10.1111/faf.12628.
- Wennevik V, Quintela M, Skaala O, Verspoor E, Prusov S, Glover KA. 2019. Population genetic analysis reveals a geographically limited transition zone between two genetically distinct Atlantic salmon lineages in Norway. Ecology and Evolution 9:6901-6921 doi: 10.1002/ ece3.5258.
- Westgaard JI, Klemetsen A, Knudsen R. 2004. Genetic differences between two sympatric morphs of Arctic charr confirmed by microsatellite DNA. Journal of Fish Biology 65:1185-1191.
- Whiteley AR, Penaluna BE, Taylor ER, Weiss S, Abadia-Cardoso A, Gomez-Uchida D, Koizumi I, Trotter P. 2019. Trout and char: Taxonomy, systematics, and phylogeography. Pages 95-140 in J. L. Kershner, J. E. Williams, R. E. Gresswell, and J. Lobón-Cerviá, editors. Trout and char of the world. American Fisheries Society, Bethesda, Maryland, USA.
- Wibe AE, Billing A, Rosenqvist G, Jenssen BM. 2002. Butyl benzyl phthalate affects shoaling behavior and bottom-dwelling behavior in threespine stickleback. Environmental Research 89:180-187 doi: 10.1006/enrs.2002.4360.
- Winger AC, Hansen H, Bachmann L, Bakke TA. 2008a. *Gyrodactylus* species (Monogenea) infecting alpine bullhead (*Cottus poecilopus* Heckel, 1837) in Norway and Slovakia, including the description of

Gyrodactylus mariannae sp nov. Acta Parasitologica 53:240-250 doi: 10.2478/s11686-008-0045-4.

- Winger AC, Primicerio R, Kristoffersen R, Siikavuopio SI, Knudsen R. 2008b. *Gyrodactylus salaris* infecting allopatric Arctic charr *Salvelinus alpinus* fry: an experimental study of host survival. Journal of Fish Biology 73:2198-2209 doi: 10.1111/j.1095-8649.2008.02056.x.
- Wollebæk J, Heggenes J, Røed KH. 2011. Population connectivity: dam migration mitigations and contemporary site fidelity in arctic char. BMC Evolutionary Biology 11:207 doi: 10.1186/1471-2148-11-207.
- Wollebæk J, Heggenes J, Røed KH. 2010. Disentangling stocking introgression and natural migration in brown trout: survival success and recruitment failure in populations with semi-supportive breeding. Freshwater Biology 55:2626-2638 doi: 10.1111/j.1365-2427.2010.02485.x.
- Woolway RI, Jennings E, Shatwell T, Golub M, Pierson DC, Maberly SC. 2021. Lake heatwaves under climate change. Nature 589:402-407 doi: 10.1038/s41586-020-03119-1.
- Wootton RJ. 2009. The Darwinian stickleback Gasterosteus aculeatus: a history of evolutionary studies. Journal of Fish Biology 75:1919-1942 doi: 10.1111/j.1095-8649.2009.02412.x.
- Økland F, Thorstad EB, Finstad B, Sivertsgård R, Plantalech N, Jepsen N, McKinley RS. 2006. Swimming speeds and orientation of wild Atlantic salmon post-smolts during the first stage of the marine migration. Fisheries Management and Ecology 13:271-274 doi: 10.1111/j.1365-2400.2006.00498.x.
- Østbye K, Amundsen P-A, Bernatchez L, Klemetsen A, Knudsen R, Kristoffersen R, Næsje TF, Hindar K. 2006. Parallel evolution of ecomorphological traits in the European whitefish *Coregonus lavaretus* (L.) species complex during postglacial times. Molecular Ecology: 3983-4001 doi: 10.1111/j.1365-1194x.2006.03062.x.
- Østbye K, Harrod C, Gregersen F, Klepaker T, Schulz M, Schluter D, Vøllestad LA. 2016. The temporal window of ecological adaptation in postglacial lakes: a comparison of head morphology, trophic position and habitat use in Norwegian threespine stickleback populations. BMC Evolutionary Biology 16: 106 doi: 10.1186/s12862-016-0676-2.
- Østbye K, Hassve MH, Tamayo AMP, Hagenlund M, Vogler T, Præbel K. 2020. "And if you gaze long into an abyss, the abyss gazes also into thee": four morphs of Arctic charr adapting to a depth gradient in Lake Tinnsjøen. Evolutionary Applications 13:1240-1261 doi: 10.1111/ eva.12983.
- Østbye K, Næsje TF, Bernatchez L, Sandlund OT, Hindar K. 2005. Morphological divergence and origin of sympatric populations of European whitefish (*Coregonus lavaretus* L.) in Lake Femund, Norway. Journal of Evolutionary Biology 18:683-702 doi: 10.1111/j.1420-9101.2004.00844.x.
- Østbye K, Øxnevad SA, Vøllestad LA. 1997. Developmental stability in perch (*Perca fluviatilis*) in acidic aluminium-rich lakes. Canadian Journal of Zoology 75:919-928.
- Østbye K, Taugbøl A, Ravinet M, Harrod C, Pettersen RA, Bernatchez L, Vøllestad LA. 2018. Ongoing niche differentiation under high gene flow in a polymorphic brackish water threespine stickleback (*Gasterosteus aculeatus*) population. BMC Evolutionary Biology 18: 14 doi: 10.1186/ s12862-018-1128-y.
- Östlund-Nilsson S, Mayer I, Huntingford FA, editors. 2007. Biology of the three-spined stickleback. CRC Press.
- Øxnevad SA, Østbye K, Vøllestad LA. 1995. Year class variation in fluctuating asymmetry in perch (*Perca fluviatilis* L.) from an acidic aluminium-rich lake. Ecology of Freshwater Fish 4:131-137.
- Zhang Z, Glover KA, Wennevik V, Svasand T, Sørvik AGE, Fiske P, Karlsson S, Skaala O. 2013. Genetic analysis of Atlantic salmon captured in a netting station reveals multiple escapement events from commercial fish farms. Fisheries Management and Ecology 20:42-51 doi: 10.1111/fme.12002.

Editorial responsibility: Torkild Bakken.

This article is open-access and distributed under the terms of the Creative Commons Attribution 4.0 International license. This permits all noncommercial use, distribution, and reproduction in any medium, provided the original work is properly cited.

(http://creativecommons.org/licenses/by/4.0/).